





Aruba 8 ss

Sit-In Kayak

Available Colors



- Lightweight easy to carry
- Adjustable, padded seat back
- Storage compartment
- On-board storage with shock cord deck rigging
- Spray deflector/collar
- Recessed drink holder
- Carrying handles fore/aft
- Molded-in paddle holder



Aruba 10

Sit-In Kayak

- Large open cockpit
- Adjustable padded seat
- Storage compartment
- Shock cord deck rigging
- Adjustable foot braces
- Water bottle holder
- Carrying handles fore/aft
- Paddle holder
- Protective thigh pads



LENGTH			
10'	305 cm		
WIE	WIDTH		
30"	76 cm		
HEI	HEIGHT		
13"	33 cm		
WEI	WEIGHT		
40 lbs	18 kg		
CAPACITY			
250 lbs	113 kg		









Aruba 10 ss

Sit-In Kayak

Available Colors





P.A.C. (Portable Accessory Carrier) can be used as	

- Hands-free electronics console
- Large open cockpit with adjustable padded seat
- Shock cord deck rigging
- Storage compartments
- Paddle holders

extra storage

- Protective thigh pads
- Adjustable foot braces
- Carrying handles
- Bluetooth speaker and dry bag optional



LENGTH		
10'	305 cm	
WIE	OTH	
30"	76 cm	
HEIGHT		
13"	33 cm	
WEIGHT		
44 lbs	20 kg	
CAPACITY		
280 lbs	127 kg	

Aruba 12 ss

Sit-In Kayak



- Tracks and paddles with ease while offering maximum stability
- P.A.C. (Portable Accessory Carrier) can be used as extra storage
- Large, comfortable seating area with adjustable padded seat
- Protective thigh pads
- Adjustable foot braces
- Covered console
- Retractable carrying handles
- Shock cord deck rigging
- Flush mount fishing rod holders
- Storage compartment & paddle holder



	LENGTH		
12	2'	366 cm	
	WIDT	Н	
29 1	/2"	75 cm	
	HEIGHT		
14	,,,	36 cm	
	WEIGHT		
47	bs	21 kg	
CAPACITY			
395	lbs	179 kg	





Bali 6

Sit-On Kayak

Available Colors

- Lightweight, easy to carry
- Tracks and paddles with ease while offering maximum stability
- Open cockpit allows the easiest of entry
- Graduated footwells
- Large, comfortable seating area
- Molded-in paddle holder
- Carrying handle
- Swim platform
- Includes paddle





LENGTH		
6'	183 cm	
WIDTH		
24"	61 cm	
HEIGHT		
8"	20 cm	
WEIGHT		
28 lbs	13 kg	
CAPACITY		
140 lbs	64 kg	

Bali 8 ss

Sit-On Kayak

- Adjustable, padded seat back
- Storage compartment
- On-board storage with shock cord deck rigging
- Tracks and paddles with ease while offering maximum stability
- Lightweight, easy to carry
- Open cockpit allows the easiest of entry
- Graduated foot wells are molded in to accommodate paddlers
- Carrying handles fore/aft



LENGTH		
8'	244 cm	
WIE	TH	
28"	71 cm	
HEI	GHT	
15"	38 cm	
WEIGHT		
30 lbs	14 kg	
CAPACITY		
197 lbs	89 kg	









Capri 10

Sit-On Kayak



- Great for lakes and rivers
- Lightweight, easy to carry
- Large, comfortable seating area with adjustable padded seat
- Self-bailing
- Storage compartment with shock cord deck rigging
- Adjustable foot braces
- Carrying handles
- Storage compartment with deck plate
- Paddle holder
- Beverage holder



LENGTH		
10'	305 cm	
WIE	TH	
28 1/2"	73 cm	
HEIGHT		
13"	33 cm	
WEIGHT		
44 lbs	20 kg	
CAPACITY		
250 lbs	113 kg	

Bali 10 ss

Sit-On Kayak

- Tracks and paddles with ease while offering maximum stability
- P.A.C. (Portable Accessory Carrier) can be used as extra storage
- Large, comfortable seating area with adjustable padded seat
- Self-bailing
- Open cockpit allows the easiest of entry
- Adjustable foot braces
- Storage compartments
- Shock cord deck rigging
- Paddle holders
- Protective thigh pads



LENGTH			
10'	305 cm		
WIE	OTH		
30"	76 cm		
HEI	HEIGHT		
11"	28 cm		
WEI	GHT		
44 lbs	20 kg		
CAPACITY			
250 lbs	113 kg		





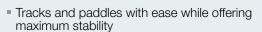




Bali 12 ss

Sit-On Kayak

Available Colors



- P.A.C. (Portable Accessory Carrier) can be used as extra storage
- Large, comfortable seating area with adjustable padded seat
- Self-bailing
- Open cockpit allows the easiest of entry
- Adjustable foot braces
- Storage compartments & shock cord deck rigging
- Retractable carrying handles
- Flush mount fishing rod holders
- Protective thigh pads & paddle holder



LENGTH			
12'	366 cm		
WIE	WIDTH		
29 1/2"	75 cm		
HEIGHT			
14"	36 cm		
WEIGHT			
48 lbs	22 kg		
CAPACITY			
395 lbs	179 kg		

Bali 13.5 ss Tandem

Sit-On Kayak

- One, two or three person kayak
- Middle seat location for one person operation
- Open cockpit allows the easiest of entry
- Adjustable padded seats with high backrest
- Self-bailing
- Storage hatches and compartments
- Adjustable foot braces
- Carrying handles
- Paddle holders
- Shock cord deck rigging
- Beverage holders

LENGTH		
13 1/2'	412 cm	
WIE	TH	
34"	86 cm	
HEIGHT		
17"	43 cm	
WEIGHT		
70 lbs	32 kg	
CAPACITY		
500 lbs	227 kg	

FISHING KAYAKS 💆







Excursion 10

Sit-In Kayak

Available Colors

- •
- Two flush mount rod holders
- One swivel rod holder
- Large open cockpit
- Adjustable padded seat
- Water bottle holder
- Shock cord deck rigging
- Adjustable foot braces
- Storage compartment
- Protective thigh pads
- Carrying handles fore/aft
- Paddle holder



LENGTH		
10'	305 cm	
WIE	TH	
30"	76 cm	
HEIGHT		
13"	33 cm	
WEIGHT		
41 lbs	19 kg	
CAPACITY		
250 lbs	113 kg	

Excursion 10 ss

Sit-In Kayak



- P.A.C. (Portable Accessory Carrier) can be used as extra storage
- Two flush mount rod holders
- One swivel rod holder
- Shock cord deck rigging & paddle holder
- Large open cockpit with adjustable padded seat
- Hands-free electronics console
- Bluetooth speaker and dry bag optional
- Storage compartments
- Protective thigh pads
- Adjustable foot braces
- Carrying handles



LEN	LENGTH		
10'	305 cm		
WIE	DTH		
30"	76 cm		
HEI	GHT		
14"	36 cm		
WEI	GHT		
44 lbs	20 kg		
CAPACITY			
280 lbs	127 kg		

FISHING KAYAKS -









Excursion 12 ss

Sit-In Kayak

Available Colors

- Two flush mount rod holders
- One swivel rod holder
- Large, comfortable seating area with adjustable padded seat
- Protective thigh pads
- Adjustable foot braces
- Covered console
- Retractable carrying handles
- P.A.C. (Portable Accessory Carrier) can be used as extra storage
- Shock cord deck rigging
- Storage compartment



LENGTH		
12'	366 cm	
WIE	OTH	
29 1/2"	75 cm	
HEIGHT		
14"	36 cm	
WEIGHT		
47 lbs	21 kg	
CAPACITY		
395 lbs	179 kg	

Boss 12 ss

Sit-On/Stand-Up Kayak

- Catamaran hull design with a flat stable platform
- Front/rear storage wells large enough for a milk crate or bucket
- Non-slip pads and stand up strap
- One swivel and four flush mount rod holders
- Below deck storage
- Dual position fold down seat
- Universal mounting plates
- Adjustable foot braces
- Carry handles and paddle holders
- Beverage holder

	1	
(2)		
	and or the	

LENGTH			
147 1/2"	375 cm		
WIE	WIDTH		
33"	84 cm		
HEI	HEIGHT		
13"	33 cm		
WEIGHT			
78 lbs	35 kg		
CAPACITY			
500 lbs	227 kg		

FISHING KAYAKS 💆









Journey 10 ss

Sit-On Kayak

Available Colors

- Two flush mount rod holders
- One swivel rod holder
- Large, comfortable seating area with adjustable padded seat
- Open cockpit allows the easiest of entry
- Adjustable foot braces
- Self-bailing
- Storage compartments
- P.A.C. (Portable Accessory Carrier) can be used as extra storage
- Shock cord deck rigging
- Protective thigh pads



LENGTH		
10'	305 cm	
WIDTH		
30"	76 cm	
HEIGHT		
11"	28 cm	
WEIGHT		
44 lbs	20 kg	
CAPACITY		
250 lbs	113 kg	

Journey 12 ss

Sit-On Kayak

- Two flush mount rod holders
- One swivel rod holder
- Large, comfortable seating area with adjustable padded seat
- Open cockpit allows the easiest of entry
- Self-bailing
- Adjustable foot braces
- Storage compartments
- Retractable carrying handles
- P.A.C. (Portable Accessory Carrier) can be used as extra storage
- Shock cord deck rigging & protective thigh pads



LEN	GTH		
12'	366 cm		
WIE	WIDTH		
29 1/2"	75 cm		
HEI	HEIGHT		
14"	36 cm		
WEI	WEIGHT		
48 lbs	22 kg		
CAPA	CAPACITY		
395 lbs	179 kg		

PADDLEBOARDS -









Ahala 10.5

Stand-Up Paddleboard

Available Colors


- Lightweight, easy to carry
- Tracks and paddles with ease while offering maximum stability
- Non-slip foot pads
- Carrying handles
- Storage compartment
- Fin for superior tracking
- Molded-in SUP leash attachment area



Ahala 11.5

Stand-Up Paddleboard

Available Colors



- Tracks and paddles with ease while offering maximum stability
- Non-slip foot pads
- Carrying handles
- Storage compartment
- Fin for superior tracking
- Molded-in SUP leash attachment area

LENGTH

11 1/2' 351 cm

WIDTH

33 5/8" 85 cm

HEIGHT

6 3/8" 16 cm

WEIGHT

49 lbs 22 kg

CAPACITY

250 lbs

113 ka













Seaquest 10

Stand-Up Paddleboard



P

Camino 8 ss Sit-On Kayak

- Lightweight, easy to carry
- Tracks and paddles with ease while offering maximum stability
- Non-slip foot pads
- Five carrying handle locations
- Storage compartment with shock cord deck rigging
- Fin for superior tracking
- Recessed cooler area with strap
- Includes paddle



LLIV	OIIII	
10'	305 cm	
WIDTH		
33"	84 cm	
HEIGHT		
10"	25 cm	
WEIGHT		
50 lbs	23 kg	
CAPACITY		
230 lbs	104 kg	

- Square stern offers maximum stability
- Large open cockpit for easiest of entry
- Adjustable padded seat with high backrest
- Storage compartments
- Self-bailing
- Graduated foot wells
- Molded-in carrying handles
- Beverage holder
- Shock cord deck rigging



LENGTH			
8'	244 cm		
WIDTH			
30"	76 cm		
HEI	GHT		
12"	30 cm		
WEI	WEIGHT		
40 lbs	18 kg		
CAPACITY			
225 lbs	102 kg		











Scout ss

14' Square Stern Canoe

Available Colors

- Steers and maneuvers like a regular canoe with the built-in benefit of a motor transom
- Ideally suited for electric trolling motors
- Sturdy square back transom
- Capacity for three
- Comfortable molded-in seats aid in flotation
- Built-in rod holder locations
- CE Rated

Design is ideally suited for electric trolling motors



LENGTH			
14'	427 cm		
WIDTH			
38"	97 cm		
HEI	HEIGHT		
15 1/2"	39 cm		
WEI	WEIGHT		
84 lbs	38 kg		
CAPACITY			
765 lbs	347 kg		

Scout Elitess

14' Square Stern Canoe

Available Colors

- Steers and maneuvers like a regular canoe with the built-in benefit of a motor transom
- Ideally suited for electric trolling motors
- Sturdy square back transom
- Capacity for three
- Comfortable molded seats aid in flotation
- Center seat includes cooler, storage compartment, paddle and fishing rod holders
- Built-in fishing rod holder locations

Design is ideally suited for electric trolling motors



LENGTH	
14' 427 cm	
WIDTH	
38" 97 cm	
HEIGHT	
15 1/2" 39 cm	
WEIGHT	
84 lbs 38 kg	
CAPACITY	
765 lbs 347 kg	











Mackinaw

15.6' Deluxe Canoe

Available Colors

- Tracks and paddles with ease while offering maximum stability
- The perfect family recreational canoe
- Hull design optimizes stability
- Capacity for three
- Storage compartment
- Cooler under center seat
- Beverage holders molded into every seat
- Paddle and fishing rod holders



LENGTH		
15' 6"	472 cm	
WIDTH		
42"	107 cm	
HEIGHT		
18 1/2"	47 cm	
WEIGHT		
95 lbs	43 kg	
CAPACITY		
800 lbs	363 kg	

Mackinaw ss

15.6' Square Stern Canoe



- Steers and maneuvers like a regular canoe with the built-in benefit of a motor transom
- Sturdy square back transom
- Optimal stability and tracking
- Storage compartment
- Cooler under center seat
- Paddle and fishing rod holders
- CE Rated

Design is ideally suited for electric trolling motors



LEN	LENGTH		
15' 6"	472 cm		
WIE	WIDTH		
42"	107 cm		
HEI	HEIGHT		
18 1/2"	47 cm		
WEI	WEIGHT		
104 lbs	47 kg		
CAPACITY			
800 lbs	363 kg		

PEDAL BOATS



- Three seats with high back supports
- Three pedal positions
- Dual rear coolers or storage compartments
- Built-in extra storage area
- Super tough paddle wheel
- Closed cell polystyrene foam flotation
- Beverage holders
- Tiller steering system
- Oil lite bronze bushings with rubber seals





- Five seats with high back supports
- Three pedal positions
- Super tough paddle wheel
- Closed cell polystyrene foam flotation
- Built-in cooler or storage area
- Beverage holders
- Tiller steering system
- Oil lite bronze bushings with rubber seals

LEN	LENGTH		
96"	244 cm		
WIE	WIDTH		
65"	165 cm		
HEI	HEIGHT		
24 1/2"	62 cm		
WEI	WEIGHT		
110 lbs	50 kg		
CAPACITY			
545 lbs	247 kg		



- Adjustable seating to maximize pedaling comfort
- Seats fully recline to create an on the water sun lounge for two
- Super tough paddle wheel
- Maintenance free bronze bushings for longer life
- Built-in cooler or storage area
- Five seats with high back supports
- Fishing rod holders
- Canopy optional



LENGTH								
96"	244 cm							
WIE	DTH							
65"	165 cm							
HEI	GHT							
24 1/2"	62 cm							
WEI	GHT							
117 lbs	53 kg							
CAPA	CITY							
545 lbs	247 kg							



Available Colors

Built-in 30 lb. thrust electric motor for effortless cruising
 Choose the option of exercise through pedal power or the ease of motorization with the flick of a switch

Battery compartment (battery not included)

- Seats fully recline to create an on the water sun lounge for two
- Adjustable seating to maximize pedaling comfort
- Self-draining bench seat to help keep seating area dry
- Internal steering linkage system eliminates damage from obstructions

Battery not included.

Electric motor locks out of the way or can be lowered for powered cruising for up to 4 hours before recharging.



LENGTH							
94"	239 cm						
WIE	DTH						
65"	165 cm						
HEI	GHT						
27"	69 cm						
WEI	GHT						
130 lbs	59 kg						
CAPA	CITY						
545 lbs	247 kg						

231-733-2725 | 800-733-2727 15







- Made from UV-stabilized Fortiflex® HDPE
- Adjustable and removable beach seats
- Three pedal positions
- Removable kickboards
- Four molded-in cup holders
- Storage area
- Mount holds most standard size beach umbrellas (Umbrella not included)
- Rear platform



LEN	GTH
94"	239 cm
WIE	OTH
65"	165 cm
HEI	GHT
23"	59 cm
WEI	GHT
120 lbs	54 kg
CAPA	ACITY
480 lbs	218 kg



Water Tender

Dinghy



- Affordable yacht tender or cottage front rowboat
- Modified tri-hull design maximizes stability and interior room
- Built-in oarlock sockets and center seat for rowing
- Large seating areas with recessed beverage holders
- Meets CE and US Coast Guard safety standards
- Mooring cleat
- Built-in motor mount

LENGTH							
9' 4"	284 cm						
WIE	OTH						
55"	140 cm						
HEI	GHT						
21"	53 cm						
WEI	GHT						
106 lbs	46 kg						
CAPA	ACITY						
480 lbs	218 kg						
HP RATING							
51	HP						

FISHING BOATS 🛂



Pro 102

Fishing Boat



- Fits in the back of a pick-up, no trailer needed
- Aerated livewell with drain
- Console mount for fish finder
- Battery box (Battery not included)
- Pre-wired for trolling motor at bow and stern
- Meets US Coast Guard safety standards
- Padded swivel seats
- Navigation lights
- Fused control panel

LENGTH								
10' 2"	310 cm							
WII	OTH							
56"	142 cm							
HEI	GHT							
23"	58 cm							
WEI	GHT							
165 lbs	75 kg							
CAPA	ACITY							
435 lbs	197 kg							
HP R	ATING							
71	HP							



Pro 120

Fishing Boat



- Carpeted casting decks over pressure treated 34" plywood
- Large aerated livewell with drain
- Pre-wired for electric trolling motor
- Fused control panel
- Navigation lights
- Polyurethane foam injected floor with aluminum stringers for rigidity
- Meets CE and US Coast Guard safety standards

LEN	GTH							
11' 3"	343 cm							
WID	TH							
62"	157 cm							
HEIC	GHT							
24"	61 cm							
WEI	GHT							
238 lbs	108 kg							
CAPA	CITY							
600 lbs	272 kg							
HP RA	ATING							
15	HP							

FISHING BOATS 🛂

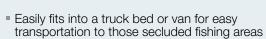




Fishing Boat

Available Colors





- Adjustable and removable swivel seats for comfort
- Recessed beverage and tackle holders
- Built-in motor mounts
- Pre-wired for electric trolling motors
- Meets CE and US Coast Guard safety standards

LENGTH								
103"	262 cm							
WIE	DTH							
48"	122 cm							
HEI	GHT							
20"	51 cm							
WEI	GHT							
100 lbs	45 kg							
CAPA	ACITY							
550 lbs	249 kg							
HP RATING								
31	HP							




American 12

Jon Boat









- Built-in motor mounts, rod holders, battery storage locations and extra storage area
- Lightweight, easy to row
- Meets CE and US Coast Guard safety standards
- Closed cell polystyrene foam flotation
- Great for hunting

12' 366 cm WIDTH 52" 132 cm HEIGHT 21" 53 cm WEIGHT 110 lbs 50 kg CAPACITY 510 lbs 231 kg HP RATING 6 HP	LENGTH							
52" 132 cm HEIGHT 21" 53 cm WEIGHT 110 lbs 50 kg CAPACITY 510 lbs 231 kg HP RATING	12'	366 cm						
HEIGHT 21" 53 cm WEIGHT 110 lbs 50 kg CAPACITY 510 lbs 231 kg HP RATING	WIDTH							
21" 53 cm WEIGHT 110 lbs 50 kg CAPACITY 510 lbs 231 kg HP RATING	52"	132 cm						
WEIGHT 110 lbs 50 kg CAPACITY 510 lbs 231 kg HP RATING	HEI	GHT						
110 lbs 50 kg CAPACITY 510 lbs 231 kg HP RATING	21"	53 cm						
CAPACITY 510 lbs 231 kg HP RATING	WEIGHT							
510 lbs 231 kg HP RATING	110 lbs	50 kg						
HP RATING	CAPA	ACITY						
	510 lbs	231 kg						
6 HP	HP RATING							
	61	HP						

_	->/																		E		
	EXTENT PADDLE GEAR	sb	Æ				er		ër	e e		lles	SC	-eash	Receiver	Holder	Уdс	ver	ive Syster		±.
	AVAILABLE ACCESSORIES	Scupper Plugs	Paddle Leash	Anchor Kit	Dry Bag	Kayak Bag	Cartop Carrier	Spray Skirt	Cockpit Cover	Kayak Paddle	SUP Paddle	Canoe paddles	Carrier Straps	SUP Board Leash	Flush Mount Receiver	Fishing Rod Holder	Deluxe Canopy	Mooring Cover	Saltwater Drive System	Oars	Motor Mount
	Aruba 8							•	•		• • • • • • • • • • • • • • • • • • • •		•					_	•,		
	Aruba 10			•	•	•		•	•	•			•								
	Aruba 10 ss			•	•	•	•	•	•	•			•								
ᇫ	Aruba 12 ss			•	•	•	•	•					•								
RECREATIONAL KAYAKS	Bali 6			•	•					•											
¥ë.	Bali 8 ss		•	•	•					•			•								
유	Capri 10	•	•	•	•	•	•			•			•								
<u> </u>	Bali 10 ss	•	•	•	•	•	•			•			•								
	Bali 12 ss	•	•	•	•	•	•			•			•								
	Bali 13.5 Tandem	•	•	•	•	•				•											
	Excursion 10		•	•	•	•	•	•	•	•			•		•	•					
(5.00	Excursion 10 ss		•	•	•	•	•	•	•	•			•		•	•					
FISHING KAYAKS	Excursion 12 ss		•	•	•	•	•	•		•			•		•	•					
□ 찬敎	Boss 12 ss	•	•	•	•	•	•			•			•		•	•					
	Journey 10 ss	•	•	•	•	•	•			•			•		•	٠					
	Journey 12 ss	•	•	•	•	٠	•			•			•		•	•					
ွ်တ	Ahala 10.5					•	•				•		•	•							
SUP's	Ahala 11.5					•	•				•		•	•							
	Seaquest 10					•	•				•	-	•	•							
ျှ	Scout ss Scout ss			•	•							•									
CANOES	Scout Elite ss			•	•							•									
\	Mackinaw Mackinaw ss			•	•							•									
	3 Seat Pedal Boat			•	•							-						•			
					•												•	•	•		
PEDAL BOATS	5 Seat Pedal Boat Sun Slider				•												•	•	•		
BO/	Water Wheeler ASL Electric				•												•	•	•		
	Laguna				•												•	•	•		
DINGHY	Water Tender				•													•		•	
Dillorit	Pro 102			•	•													•		•	$\neg \neg$
NG TS	Pro 120			•	•													•		•	•
FISHING BOATS	Sportsman			•	•																
E	American 12			•	•													į			





KEEP LIVING

1790 Sun Dolphin Drive Muskegon, MI 49444-1833

Local (231) 733-2725
Toll Free (800) 733-2727
Fax (231) 739-4502
sundolphin.com

Limited Lifetime Warranty

See owner's manual for full warranty statement.
All of our boats are made from rugged
UV-stabilized Fortiflex® High Density Polyethylene.
Product features and colors are subject to change.

