



Rubber Top Exercise Puzzzle Mat User Manual

Remove puzzle pieces (6) from packaging.




Lay the puzzle pieces on the floor and interlock together in the desired size and shape, pressing down firmly for a smooth surface.



STEP 2

Border pieces are attached to all pieces and can be removed and added as needed on any side of any square.



STEP 4

Attach remaining borders where needed for a finished look with rounded edges.

