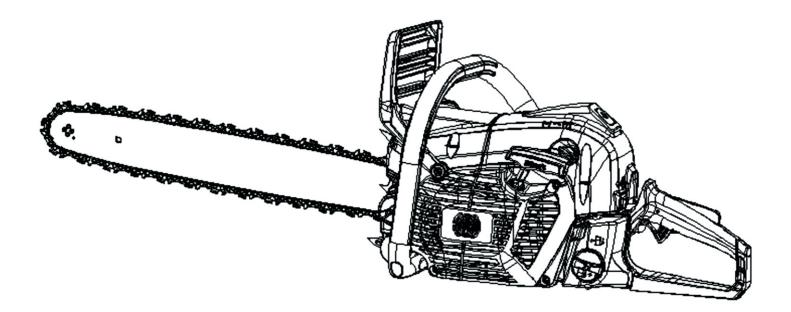


PARTS LIST

CHAINSAW Model: PCS560C





Please let us know what you think. To leave a review and see our full line of products, visit:

1-844-905-0882, info@proruntech.com Version: B - Issue Date: 2023/05/04

SPARE PARTS / ENGINE

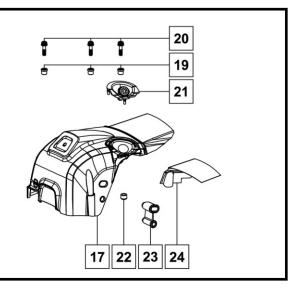
No.	Description	Qty	70 79 81		
70	Clutch Gasket	1			
79	Clutch Shoe	3	(Per Trans		
80	Clutch Retaining Frame	1			
81	Clutch Spring	3			
82	Plain Washer Φ17.8 x Φ10.1x0.8	1			
83	Needle Bearing 10×14×13	1			
			80		
			79 82 83		
REDUCING VALVE Part Number: 20070024					
No.	Description	Qty	44		
44	Reducing Valve	1			

SPARE PARTS / CHASSIS AND ENCLOSURE

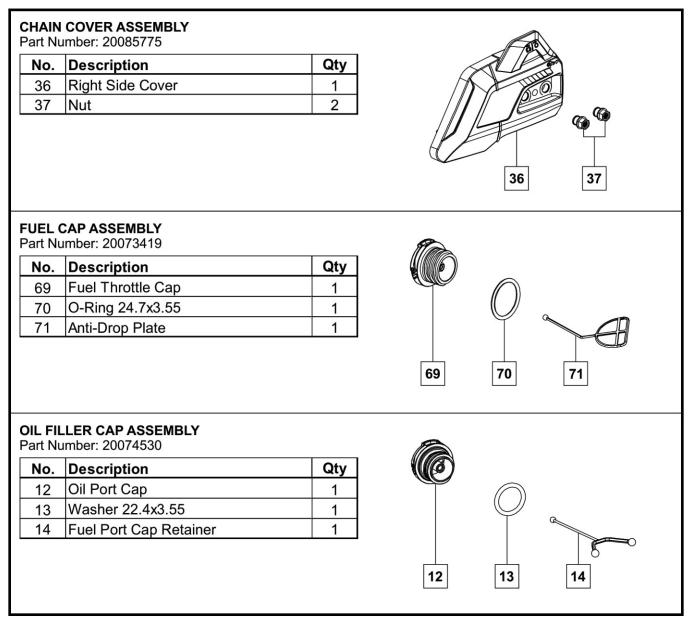
TOP COVER ASSEMBLY

Part Number: 20077316

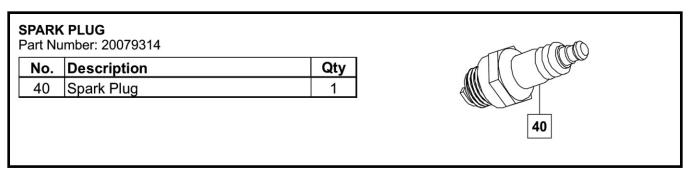
No.	Description	Qty
17	Cover	1
19	Cover Liner	3
20	Cover Screw Assembly	3
21	Reducing Valve Protective Shield	1
22	Anti-Vibration Cap	1
23	Idling Speed Adjust Guide Sleeve	1
24	Cover Heat Insulation Film	1



SPARE PARTS / CHASSIS AND ENCLOSURE



SPARE PARTS / STARTING MECHANISM



SPARE PARTS / STARTING MECHANISM

STARTER ASSEMBLY Part Number: 20085773				
No.	Description			
3	Starter Handle	1		
4	Pull Cord Sheath	1		
5	Starter Pull Cord	1		
6	Starter Cover	1		
7	Bossing	1		
8	Self-Tapping Screw ST4.2x14	2		
9	Easily Actuated Coil Spring	1		
10	Easily Actuated Coil Spring Cover	1		
11	Starter Plate	1		
12	Easy Start-Coil Spring	1		
13	Easy Start-Coil Spring Cover	1		
14	Washer 5.2x15x1.5	1		
15	Self-Tapping Screw ST4.8x14	1		

STARTER GRIP AND ROPE ASSEMBLY

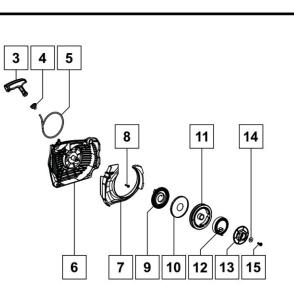
Part Number: 68856002

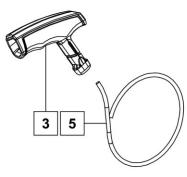
No.	Description	Qty
3	Starter Handle	1
5	Starter Pull Cord	1

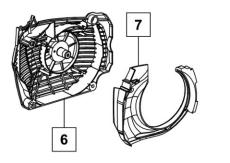
START ROPE COVER ASSEMBLY

Part Number: 68856003

No.	Description	Qty
6	Starter Cover	1
7	Bossing	1





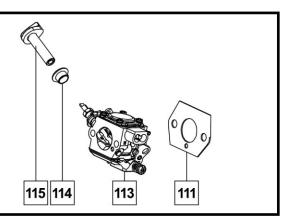


SPARE PARTS / STARTING MECHANISM

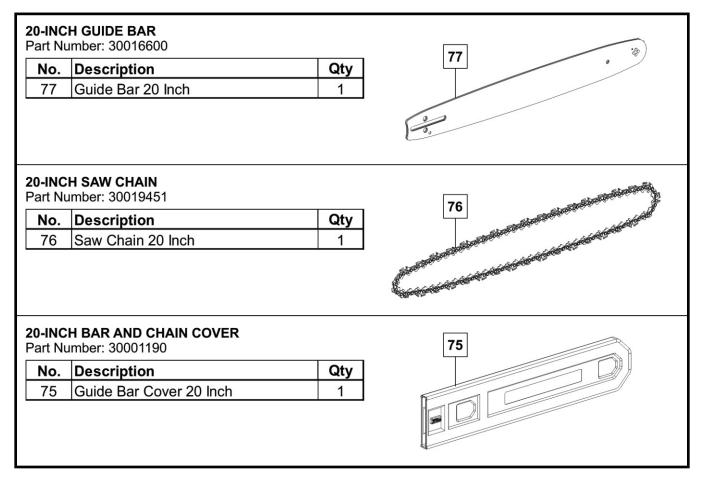
	DN ASSEMBLY Imber: 68856008		Ì
No.	Description	Qty	
7	Igniter	1	17
8	Engine Stop Switch	1	<u> </u>
			8
	R SWITCH ASSEMBLY Imber: 20050823		
No.	Description	Qty	
8	Engine Stop Switch	1	
9	Flameout Line	1	
10	Ground Wire	1	No.
			8 9 10

SPARE PARTS / CARBURETOR

No.	Description	Qty
113	Carburetor	1
114	Throttle Base	1
115	Throttle Rod	1
111	Carburetor Sealing Plate	1



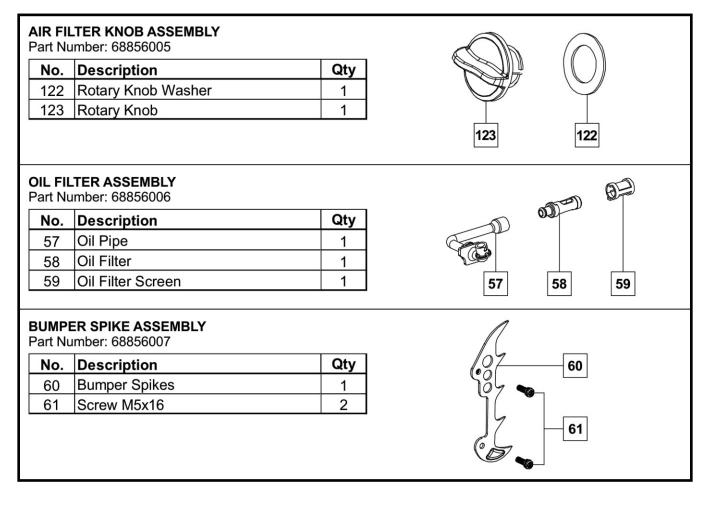
SPARE PARTS / BAR AND CHAIN



SPARE PARTS / FILTER AND ACCESSORIES

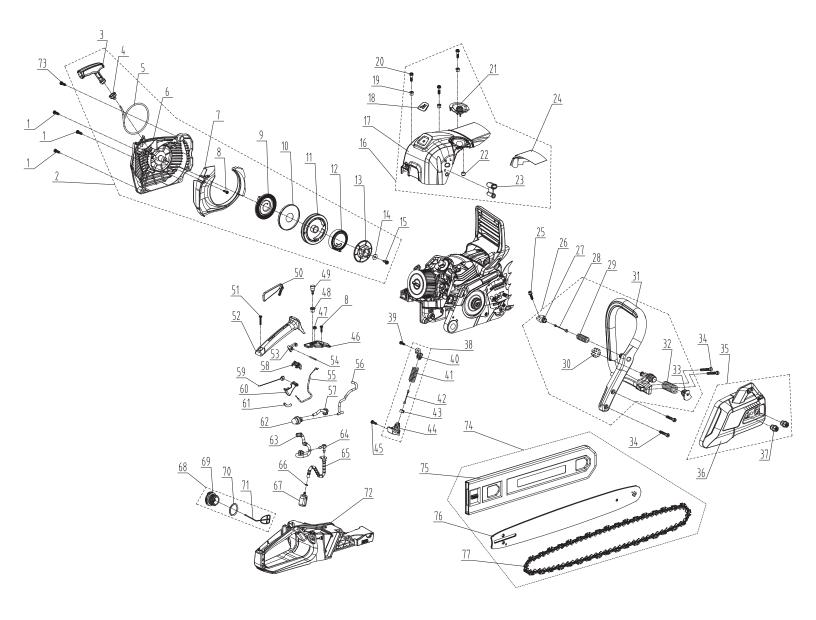
AIR FII Part Nu	L TER umber: 20057657		
No.	Description	Qty	
121	Air Filter	1	121

SPARE PARTS / FILTER AND ACCESSORIES



MODEL: PCS560C

ASSEMBLY PARTS LIST



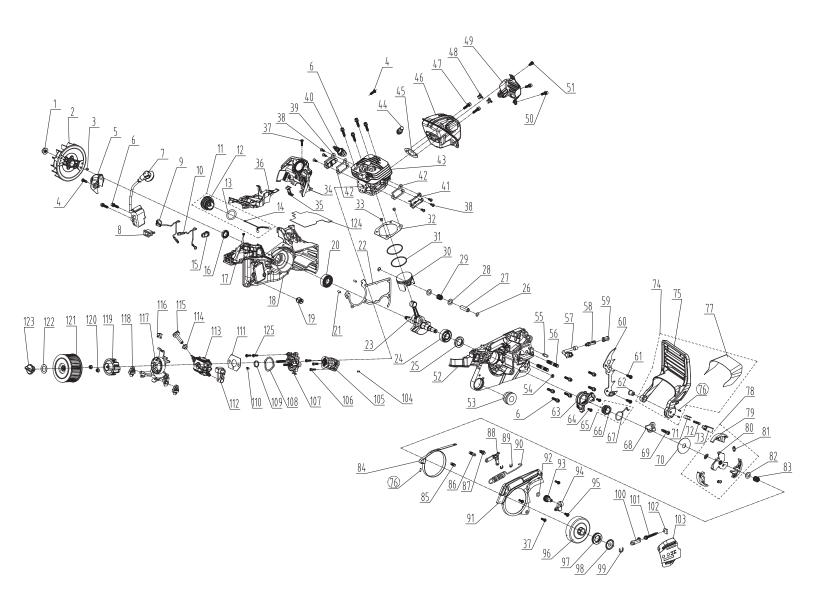
ASSEMBLY PARTS LIST

No.	Description	Qty
1	Screw M5x16	3
2	Starter Unit	1
3	Starter Handle	1
4	Pull Cord Sheath	1
5	Starter Pull Cord	1
6	Starter Cover	1
7	Bossing	1
8	Self-Tapping Screw ST4.2x14	2
9	Easily Actuated Coil Spring	1
10	Easily Actuated Coil Spring Cover	1
11	Starter Plate	1
12	Easy Start-Coil Spring	1
13	Easy Start-Coil Spring Cover	1
14	Washer 5.2x15x1.5	1
15	Self-Tapping Screw ST4.8x14	1
16	Cover Unit	1
17	Cover	1
18	Marking Plate	1
19	Cover Liner	3
20	Cover Screw Assembly	3
21	Reducing Valve Protective Shield	1
22	Anti-Vibration Cap	1
23	Idling Speed Adjust Guide Sleeve	1
24	Cover Heat Insulation Film	1
25	Screw M5x20	1
26	Handle Unit	1
27	Anti-Vibration Base 3	1
28	Anti-Vibration Rope 3	1
29	Anti-Vibration Spring 3	1
30	Teeth Shape Sponge	1
31	Handle	1
32	Anti-Vibration Spring 1	1
33	Anti-Vibration Base 1	1
34	Self-Tapping Screw ST6.3x32	4
35	Right Side Cover Assembly	1
36	Right Side Cover	1
37	Nut	2
38	Anti-Vibration 2 Assembly	1
39	Screw M4x14	1

No.	Description	Qty
40	Upper Anti-Vibration Base 2	1
41	Anti-Vibration Spring 2	1
42	Anti-Vibration Rope 2	1
43	Rope Sponge	1
44	Lower Anti-Vibration Base 2	1
45	Self-Tapping Screw ST4.8x16	1
46	Base Cover Plate	1
47	Oil Pump Pipe Protective Sleeve	1
48	Balancer Seat	1
49	Balancer Body Unit	1
50	Trigger Control Rack	1
51	Self-Tapping Screw ST4.2x22	1
52	Hander Cover	1
53	Limited Block	1
54	Cylinder Pin Ф3х25	1
55	Cable Accelerator	1
56	Oil Pump Pipe	1
57	Long Oil Nozzle	1
58	Limited Block	1
59	Trigger Spring	1
60	Trigger	1
61	Guide Pipe	1
62	Oil Bubble	1
63	Upper Fuel Pipe	1
64	Fuel Throttle	1
65	Lower Fuel Pipe	1
66	Spring	1
67	Fuel Filter Unit	1
68	Fuel Throttle Cap Assembly	1
69	Fuel Throttle Cap	1
70	O-Ring 24.7x3.55	1
71	Anti-Drop Plate	1
72	Base	1
73	Support Screw M5x16	1
74	Bar And Chain Assembly	1
75	Guide Bar Cover 20 Inch	1
76	Saw Chain 20 Inch	1
77	Guide Bar 20 Inch	1

ASSEMBLY PARTS LIST

MODEL: PCS560C



ASSEMBLY PARTS LIST

No.	Description	Qty	No.	Description	Qty
1	Bolt M8x1	1	37	Screw M4x14	4
2	Rotator Unit	1	38	Screw M4x12	6
3	Key 3x3.5x10	1	39	Left Scavenging Cover	1
4	Screw M5x14	2	40	Spark Plug	1
5	Blast Pipe	1	41	Right Scavenging Cover	1
6	Screw M5x22	12	42	Seal	2
7	Igniter	1	43	Cylinder	1
8	Engine Stop Switch	1	44	Reducing Valve	1
9	Flameout Line	1	45	Muffler Sealing Plate	1
10	Ground Wire	1	46	Muffler Sealing Plate	1
11	Oil Port Cap Element	1	47	Screw M5x20	2
12	Oil Port Cap	1	48	Pipe Plug	2
13	Washer 22.4x3.55	1	49	Muffler Cover	1
14	Fuel Port Cap Retainer	1	50	Screw M5x16	2
15	Wire Protective Cover	1	51	Screw M5x10	1
16	Seal15x22x5	1	52	Right Case Body	1
17	Throttle Cable Protective Cover	1	53	Anti-Vibration Sponge	1
18	Crankcase LH	1	54	Oil Seal	1
19	Anti-Vibration Washer	1	55	Oil Tank Vent	1
20	Bearing 6202	1	56	Bolt M8x30-8.8	2
21	Cylinder Pin Ф4х10	2	57	Oil Pipe	1
22	Seal Washer	1	58	Oil Filter	1
23	Crankshaft	1	59	Oil Filter Screen	1
24	Bearing	1	60	Bumper Spikes	1
25	Crankcase RH Seal 20x30x5	1	61	Screw M5x16	2
26	Piston Pin Spring	2	62	Support Sleeve	1
27	Piston Pin	1	63	Oil Pump	1
28	Retaining Ring	2	64	Screw M4x12	2
29	Needle Bearing Φ13 x Φ10x12.5	1	65	Turbine Unit	1
30	Piston	1	66	Turbine	1
31	Piston Ring	2	67	Turbine Lifting Lever	1
32	Cylinder Gasket	1	68	Chain Catcher	1
33	Locating Sleeve	2	69	Self-Tapping Screw ST6.3x30	1
34	Upper Damper	1	70	Clutch Gasket	1
35	Winter / Summer Conversion Board	1	71	Reset Device	1
36	Clapboard	1	72	Reset Spring	1

ASSEMBLY PARTS LIST

No.	Description	Qty
73	Reset Spring Base	1
74	Front Damper Assembly	1
75	Front Damper	1
76	Brake Strap Locating Pin Φ3×8	3
77	Front Damper Heat Insulation Film	1
78	Clutch Assembly	1
79	Clutch Shoe	3
80	Clutch Retaining Frame	1
81	Clutch Spring	3
82	Plain Washer Φ17.8 x Φ10.1x0.8	1
83	Needle Bearing 10×14×13	1
84	Brake Strap	1
85	Brake Spring Locating Pin Φ3×8	1
86	Front Damper Locating Pin	1
87	Hinge Bar Locating Pin	1
88	Hinge Bar	1
89	E Spring Φ5	2
90	Brake Spring	1
91	Brake Cover	1
92	Gear Seal 6x2	1
93	Tensioner Gear	1
94	Plastic Briquette Block	1
95	Screw M5x10	1
96	Clutch Shell	1
97	Chain Wheel	1
98	Small Anti-Abrasion Plate	1
99	E Spring Φ8	1

No.	Description	Qty
100	Tension Block	1
101	Tightener Screw	1
102	Limited Block	1
103	Guide Pad	1
104	Liner	1
105	Air Intake Pipe	1
106	Screw M4x14	3
107	Carburetor Base	1
108	Support Pad	1
109	Retaining Ring	1
110	Plastic Line	1
111	Carburetor Sealing Plate	1
112	Plastic Line	1
113	Carburetor	1
114	Throttle Base	1
115	Throttle Rod	1
116	Limited Block	1
117	Air Intake Base	1
118	Buffer	2
119	Air Filter Holder	1
120	Nut M5	2
121	Air Filter	1
122	Rotary Knob Washer	1
123	Rotary Knob	1
124	Case Heat Insulation Film	1
125	Self-Tapping Screw ST4.2x14	2

PRORUN regularly improves our products, and you may find slight differences between your machine and descriptions contained within this parts list. Modifications can be made to the machine without notice and without the obligation to update the operator's manuals, provided that the essential safety and functional characteristic remain unaltered. Contact PRORUN Customer Service with any questions and current specifications.