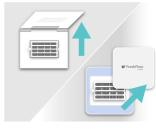
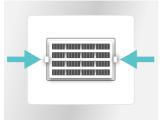



Step 1: Locate the filter housing



Step 2: Depending on your refrigerator: Remove or lift open the cover to open the housing



Step 3: Remove the old filter by pinching in the two tabs on the sides and pulling it out



Step 4: Push in the new filter and close the housing

FOR EASY REORDER use the camera app on your smartphone to scan this QR code



Use code REORDER for 10% off of your next order

Installation for BAF001



W10311524 Replacement Air Filter www.mayafilters.com