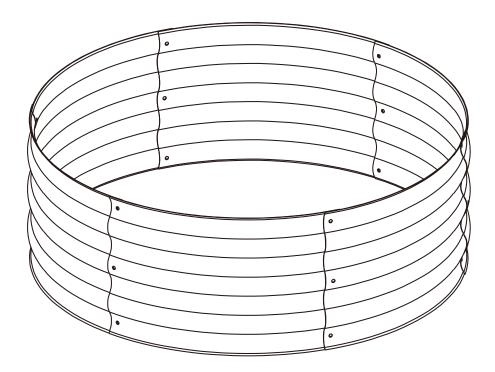


Instruction Manual

Please save this manual for future reference.

Thank you for purchasing this Winsome House product. This product has been manufactured with the highest standards of safety and quality.

Product Name:	36in Galvanized Round Raised Garden Bed
SKU #:	WHPL1270



PREPARATION

Before assembling product, make sure all parts are present. Compare parts with package contents list and hardware contents below. If any part is missing or damaged, do not attempt to assemble the product.

Tools required for assembly (included):Allen key

SAFETY INFORMATION

- Tighten all the screws before using.
- This planter is intended for outdoor use only. The floor may be wet when watering the plant.
- Not for use by children. Keep children and pets away from the planter.
- It's suggested to wear gloves when assembling product.

Contact: sales@winsomehouse.com

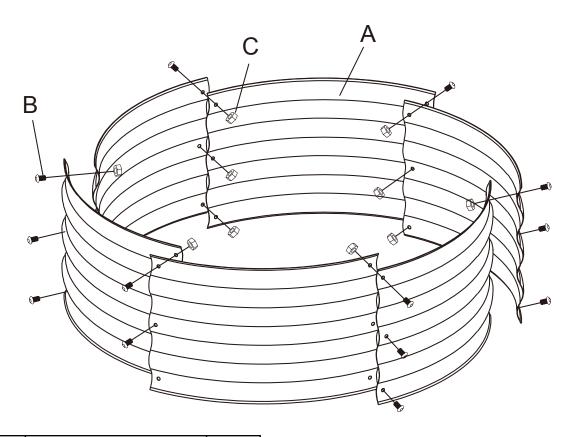


Instruction Manual

Please save this manual for future reference.

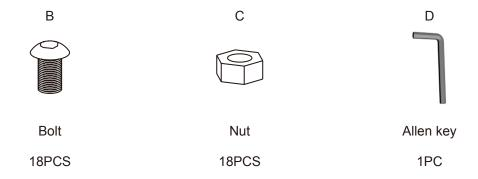
Product Name:	36in Galvanized Round Raised Garden Bed
SKU #:	WHPL1270

PACKAGE CONTENTS



Part	Description	Quantity
Α	panel	6

HARDWARE CONTENTS



Contact: sales@winsomehouse.com



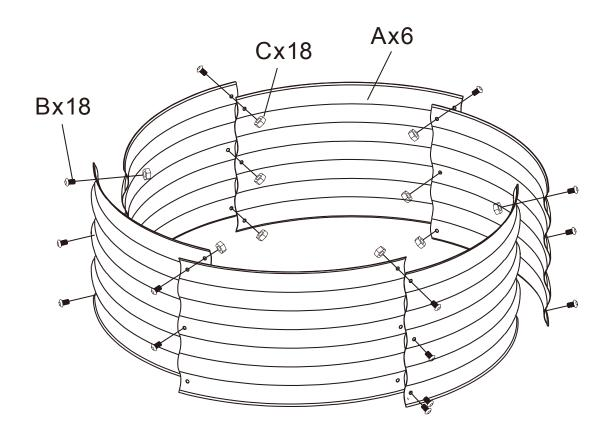
Instruction Manual

Please save this manual for future reference.

Product Name:	36in Galvanized Round Raised Garden Bed
SKU #:	WHPL1270

ASSEMBLY INSTRUCTION

Put 6 pieces of panels on a flat surface. Attach the panels (A) with bolts (B) and nuts (C) to a round shape. Tighten bolts and nuts with Allen key (D).



Hardware used:



18PCS

c E

18PCS