



PK

Beyond LED Technology's PK Area light is the most economical and newest 2021 model. Our PK Area light offers high lumens per watt for maximum power savings and rebates from power companies. Our PK Area light is a perfect solution for lighting parking areas, loading docks and other general lighting applications.

- High Efficiency Seoul Chip
- Ultra thin sleek design
- Up to 139 lumens per watt
- Optional 3 pin Screw-in photocell
- Built-in 10KV Surge protector
- Several bracket options

- Heat resistant polycarbonate optical lens
- Die Cast Aluminum housing
- Available in White, Grey, Bronze and Black Housing
- Universal 100-277Vac / 480Vac optional
- DLC Premium Approved

SKU#	Model #	Housing	Watts	Lumens	CCT	IP	Input Voltage	Certifications
151342	BLT-ALHL320W-50K-III-[D;N]R	Black	320W	42941.5Lm	5000K	IP65	100-277Vac	UL & DLC
151339	BLT-ALHL150W-50K-III-[D;N]R	White	150W	21578.8Lm	5000K	IP65	100-277Vac	UL & DLC
151637	BLT-ALHL320W-50K-III-[D;N]R	Grey	320W	42941.5Lm	5000K	IP65	100-277Vac	UL & DLC

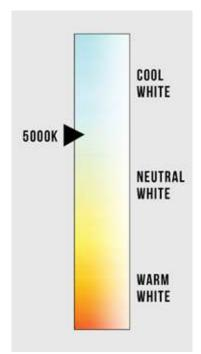
151345 Optional Photcell

Specifications

CRI	>70				
Light Efficacy	138.52Lm/W (150W) • 138.8Lm/W (320W)				
Input Voltage	Universal 100-277Vac / 480Vac optional				
Frequency	50/60Hz				
PF.	>0.92				
IP rating	IP66				
Operation Temperature	-20°Cto45°C				
Life Span	50000 hours				
Required Pole Size	60mm (top end)				
Recommended Installation Height	6-8M (150W) • 10-12M (320W)				

CORRELATED COLOR TEMPERATURE (CCT)

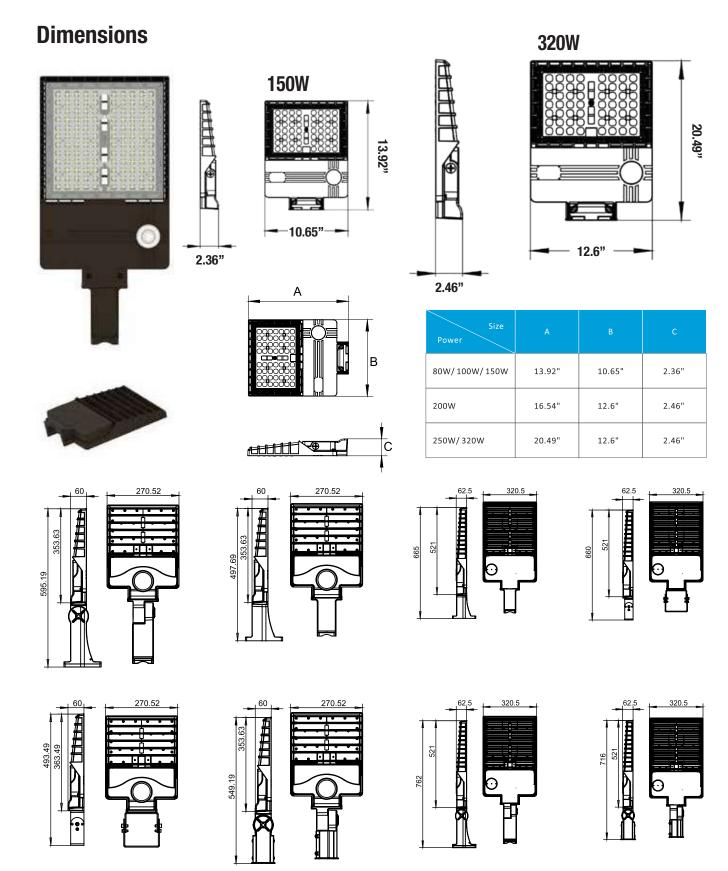




(866) 786-1117 • www.BeyondLEDTechnology.com



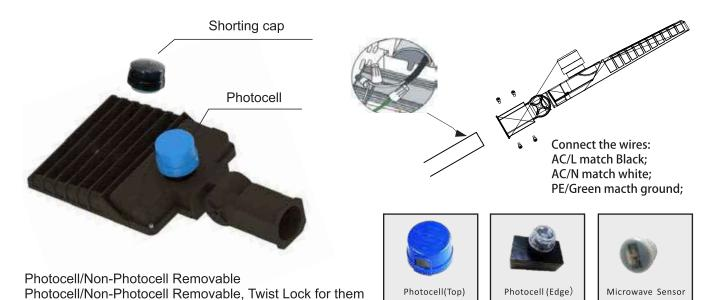
LED Area Light

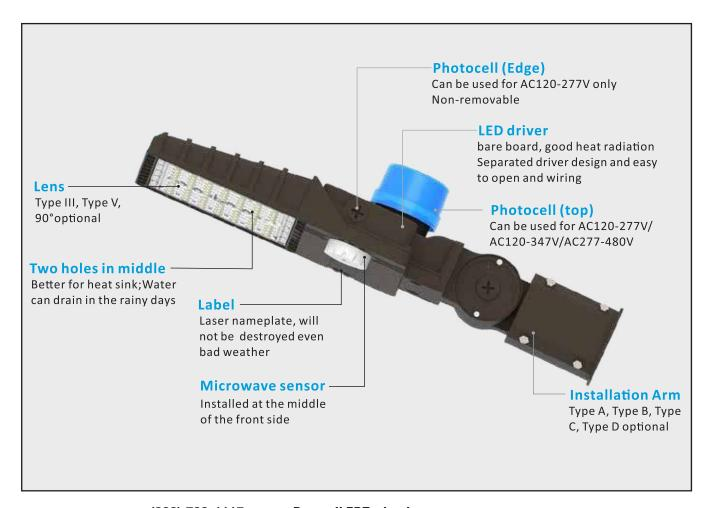


Beyond LED Technology | 1939 Parker Ct, Stone Mountain, GA, 30087

LED Area Light

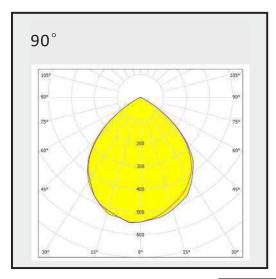
Wiring & Features

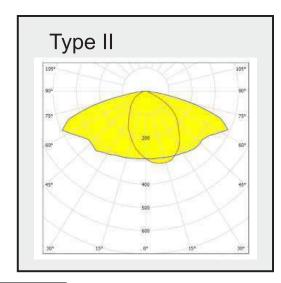


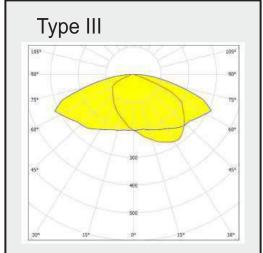


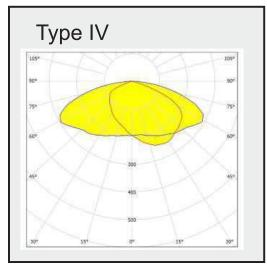
LED Area Light

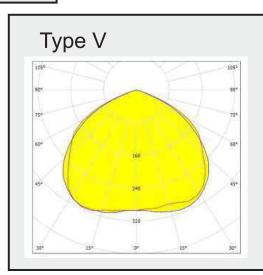
Distribution Diagram





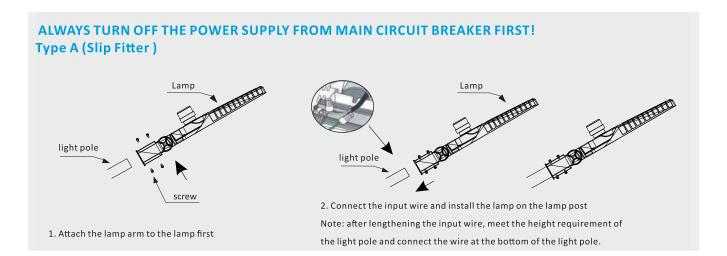







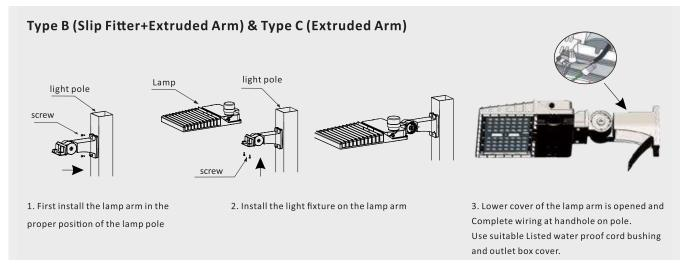
Beyond LED Technology | 1939 Parker Ct, Stone Mountain, GA, 30087

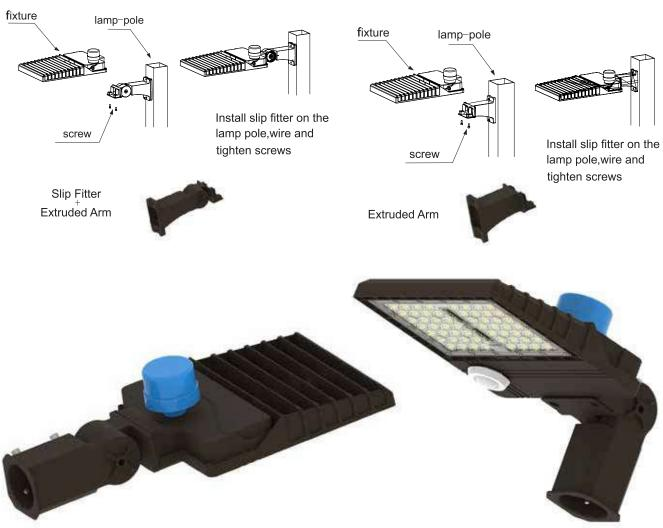
Installation





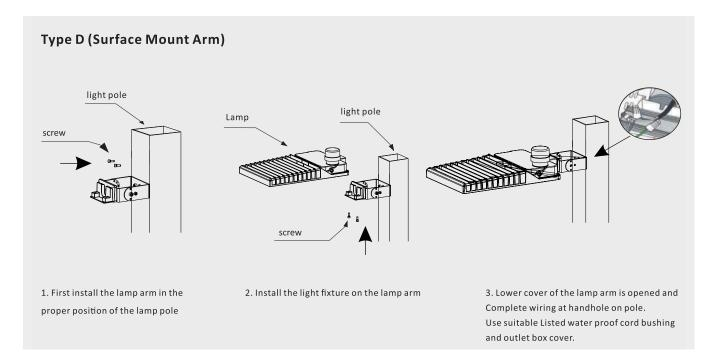
Installation






LED Area Light

Installation





(866) 786-1117 • www.BeyondLEDTechnology.com



LED Area Light

Testing


IP66 rated, suitable for wet locations





IK10 rated





Passing the testing at -40°C, can be used at cold area







Packing

Installation Arm	Carton Dimension	Qty / Carton	
Slip Fitter	24.53′′*16.77′′*8.7′′	12PCS	
Slip Fitter+Extruded Arm	24.53′′*19.96′′*10.83′′	12PCS	
Extruded Arm	21.77"*19.96"*10.83"	12PCS	
Surface Mount Arm	22.32"*20.16"*6.5"	12PCS	









Slip Fitter Mount

Straight Arm Mount

Yoke Mount

Optional Photocell

Model	Carton Dimension	Qty / Carton	N.W	G.W	20GP	40HQ
80W						
100W	16.02 ''*12.48''*4.8''	1PCS	11.68lbs	13.49lbs	1528PCS	4203PCS
150W						
200W	18.58''*14.25*5.39''	1PCS	15.43lbs	17.20lbs	1025pcs	2820pcs
250W	22.52''*14.25''*5.39''	1PCS	20.26lbs	22.51lbs	848PCS	2332PCS
320W	22.32 14.25 5.39					



Safety Precautions

To reduce the risk of death, personal injury or property damage from fire, electric shock, falling parts, cuts/abrasions, and other hazards read all warnings and instructions included with and on the fixture box and all fixture labels.

Before installing, servicing, or performing routine maintenance upon this equipment, follow these general precautions.

Commercial installation, service and maintenance of luminaires should be performed by a qualified licensed electrician.

For The installation: If you are unsure about the installation or maintenance of the luminaires, consult a qualified licensed electrician and check your local electrical code.

To prevent wiring damage or abrasion, do not expose wiring to edges of sheet metal or other sharp objects.

Do not make or alter any open holes in an enclosure of wiring or electrical components during kit installation.

WARNING: RISK OF FIRE OR ELECTRICAL SHOCK

Turn off electrical power at fuse or circuit breaker box before wiring fixture to the power supply.

Turn off the power when you perform any maintenance.

Verify that supply voltage is correct by comparing it with the luminaire label information.

Make all electrical and grounded connections in accordance with the National Electrical Code and any applicable local code requirements.

All wiring connections should be capped with UL approved wire connectors.

CAUTION: RISK OF INJURY

Avoid direct eye exposure to the light source while it is on.

Account for small parts and destroy packing material, as these may be hazardous to children.

SUITABLE FOR DRY OR DAMP LOCATION



