



CROSS CANYON 4T

4-Person Tent

100 x 86 in (floor) • 59 sq ft 3-Seasons • 10.7 lb



WELCOME TO THE CROSS CANYON 4

The Cross Canyon Tent Series is perfect for weekend warriors. Designed to deliver comfortable interior living space with exceptional storage options at a great value.

The series features quality materials and premium aluminum poles. Two entry doors and dual overhead ventilation keep the tent cool and

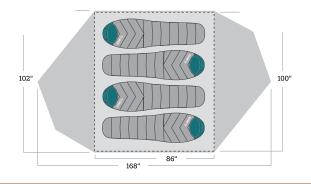
dual overhead ventilation keep the tent cool and condensation free. Easy setup and takedown means you'll spend less time setting up and more time enjoying the outdoors.

Sleep Ontside



KEY FEATURES

- Spacious, rectangular freestanding family tent design allows for *multiple sleeping configurations*
 - Innovative Cross Canyon Mat[™] doubles as a roll style stuff sack and ensures clean work surface for tent set up and ease of repackaging
 - Aluminum poles create a robust and lightweight structure
 - Multi-anchor point front vestibule creates a spacious exterior storage area protected from wind and rain
- Three overhead pockets and four corner pockets create unrivaled interior storage options
 - Fast fly capable



SPECIFICATIONS

Sleeping Capacity: 4-Person

Seasons:

3-Seasons

Packed Weight:

10.7 lb (4.9 kg)

Trail Weight: 10 lb (4.5 kg)

Fast Fly Weight:

7.5 lb (3.4 kg)

Floor Dimensions:

100 x 86 in (254 x 218 cm)

Peak Height:

65 in (165 cm)

Floor Area:

59 sq ft (5.5 sq m)

Vestibule Areas:

30 sq ft total (2.8 sq m) (2) 15 sq ft (1.4 sq m)

Pole Construction:

Cross Pole

Pole Type: Aluminum

Fly Fabric: **68D Polyester**

Taffeta PU 1800mm

Inner Tent Mesh:

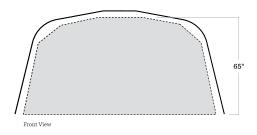
40D Polyester

Floor Fabric: **75D**

Polyester PU 3000mm

 \bigcirc

CROSS CANYON 4™



INCLUDED

- Rainfly
- Tent Body
- Cross Canyon Mat[™]
- 16 Aluminum Stakes (with storage sack)
- Two Separate Poles (with storage sack)



SETUP INSTRUCTIONS




(**Optional:** Set up on Klymit **Cross Canyon 4**™ **Footprint.**Sold separately at Klymit.com).

- Organize tent pieces on the Cross Canyon Mat™
- Stake and tension the four primary corners of the tent.
- 3 Assemble pole system and lay poles diagonally from corner to corner (the poles should create an X in the center). Insert pole tips into the grommets at the four corners of the tent body.
- 4 Clip inner body snap hooks to the pole structure.



- 5 Lay rainfly over the tent body. Buckle the four corners of the rainfly to the tent stake locations.
- Stake out the zipper tether points of the rainfly.
- Stake out the vestibule anchor points two at the front and two at the back of the tent. These are located to the left of the zipper and are designated by elastic loops.





ideal for:





CAR/TENT CAMPING

www.**KLYMIT**.com **DESIGNED** in **UTAH, USA**

MADE IN CHINA
KLYMIT • 457 DESERET DRIVE
KAYSVILLE UT 84037

A WARNING: Cancer and Reproductive Harm — www.P65Warnings.ca.gov

K1177_MI_002_1911 ©2019 All Rights Reserved.



SKU: 09C4RD01D