


## RST 18IN LOG RACK

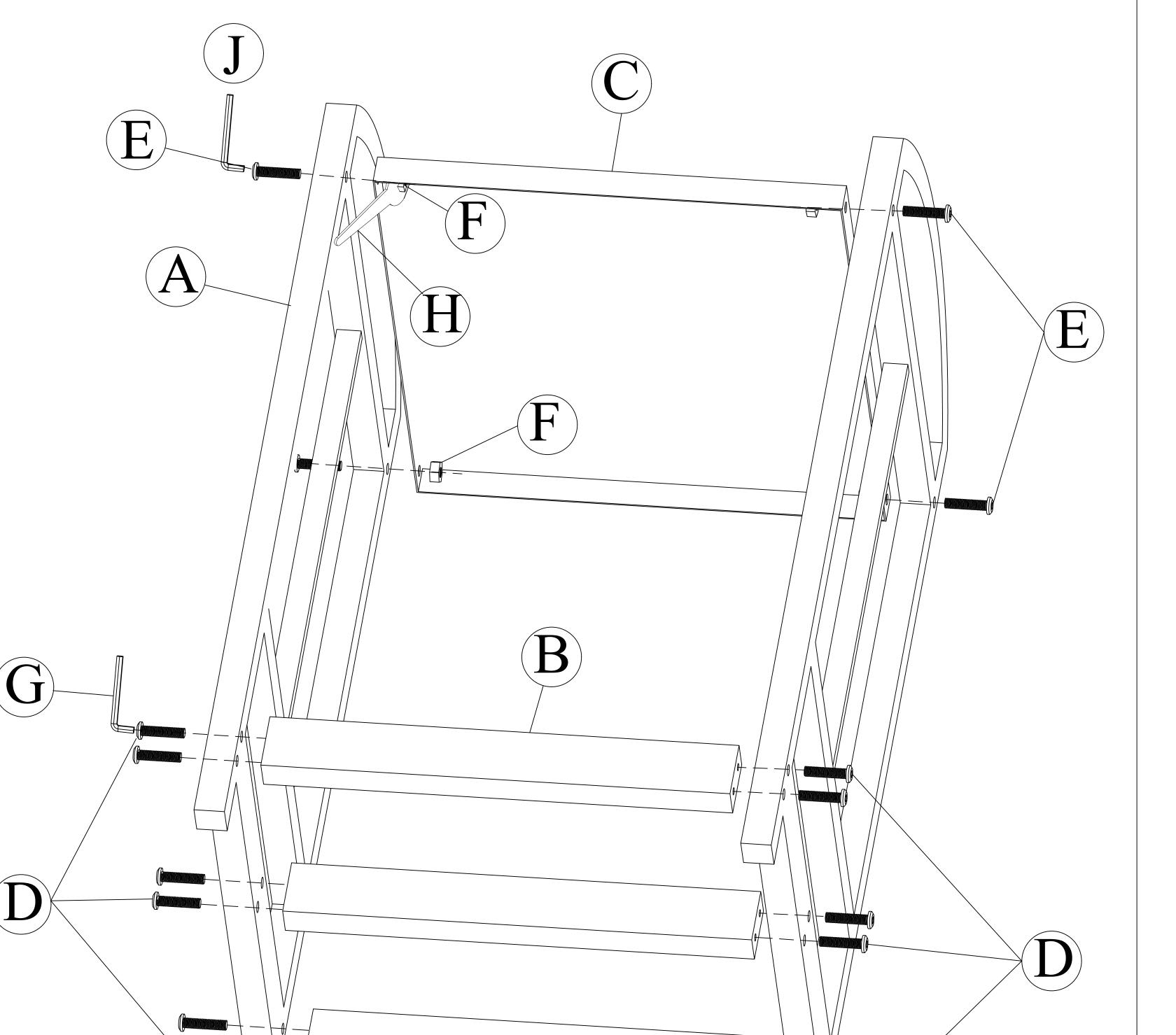
SKU#1870774



Assembly Instruction

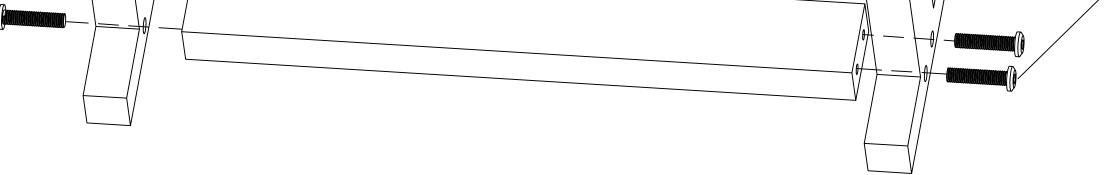
Ref	Description	Picture	Qty	Ref	Description	Picture	Qty	Ref	Description	Picture	Qty
A	Rack Stand		2	D	Screw (M8*35)		12	G	Allen Wrench (5MM)		1
B	Bottom Support		3	E	Screw (M6*40)		4	H	Wrench (M6)		1
С	Upper Frame		1	F	Nut (M6)		4	J	Allen Wrench (4MM)		1

 Assemble Upper Frame (C) to one Rack Stand (A) with Screw (E) and Nut (F) by using Allen Wrench (J)



and Wrench (H)

- 2. Assemble three Bottom Support (B)with Screw (D)by using Allen Wrench (G)
- 3. Assemble the remaining Rack Stand (A) to the assembly with corresponding hardware



## Distributed by: Tractor Supply Company 5401 Virginia Way, Brentwood, TN 37027 For customer support, call: 1-888-376-9601 www.tractorsupply.com MADE IN CAMBODIA