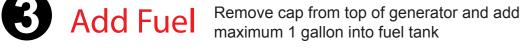
Follow This Step-By-Step **Guide To Using Your Generator**



Mix 2-Cycle Oil with Gas with 2-cycle oil for outd power equipment with

with 2-cycle oil for outdoor 50:1 mix. (1 gal/2.5 oz)



Start The Generator

- Use the generator OUTDOORS in a WELL VENTILATED AREA.
- DO NOT CONNECT electrical devices until AFTER the generator is started.
- Turn Power Switch to ON
- Turn FUEL PETCOCK to ON (Figure A)
- Adjust the CHOKE to CLOSED TO START position
- Start the generator manually with the Recoil (Pull) Start.
- Once the engine has started and runs for about a minute, move the choke lever slowly towards the "Open To Run" position.
- You can now connect electrical devices. DO NOT CONNECT electrical devices until AFTER the generator is started.



1,500 Surge / 900 Running Watts

leaded Gas & Mixed 2-Cycle Oil (50

GENERATOR SPECIFICATIONS:

- 2 120V A/C Outlet
- 1 12V D/C Outlet
- · Recoil Start
- 2 HP 2-Cycle Fuel Engine
- · Displacement: 72cc
- Phase: Single
- AC Voltage: 120V @ 60Hz
- Decibel Rating <65 db @ 24 Feet
- · Complies with EPA emissions
- Engine Run Time: 8 Hours @ 50% Load
- Fuel Tank Capacity: 1 Gallon
- Fuel: Unleaded Gas & 2-Cycle Oil Mix (50:1)
- · High Altitude Use: This generator is not


recommended for high altitude use above 3,000 feet.

- If you are using a generator above sea level, the generator may not function properly because of air flow getting through the mixer.
- Warranty: 2 YEAR Limited Emissions
- Warranty: 1 YEAR Limited

2-CYCLE OIL IS NOT INCLUDED WITH THIS **GENERATOR. IT IS SOLD SEPARATELY.**

Read and understand instruction manual before using generator.





Fuel Petcock (Figure A)



IF THERE IS ANY QUESTION ABOUT A CONDITION BEING SAFE OR UNSAFE, **DO NOT OPERATE THIS PRODUCT!**

Always follow Warning labels placed on the generator, and read and follow all Warning labels included inside the Product Manual.

WARNING: NEVER use a generator inside a home or a garage, EVEN IF the doors and windows are open

ONLY USE OUTSIDE and far way from windows, doors and vents leading into an enclosed area.

Using a generator indoors can kill you in minutes. The generator produces an exhaust that contains carbon monoxide This is a poison you cannot see or smell.

Do not attach a chain or rope to secure the generator to a post as this can be difficult to remove in the event of an emergency.



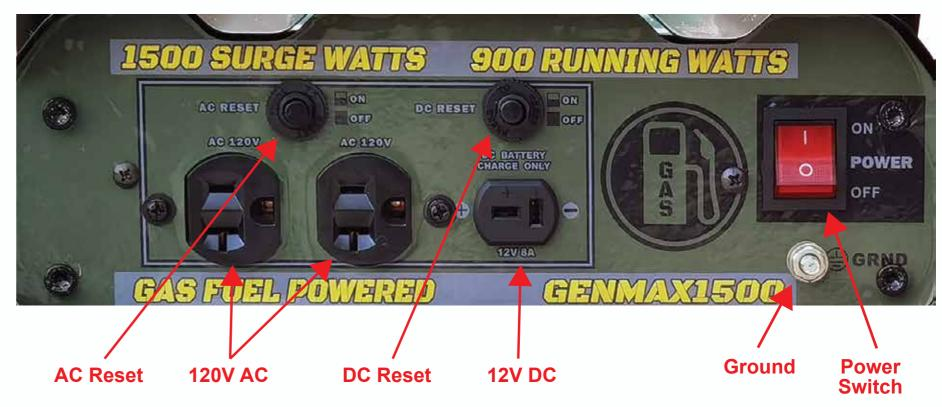
TOLL-FREE NATIONWIDE HELP LINE! 866-460-9436

Need Help? Call Us First! Monday-Friday 8:00-4:00 Central Time Visit our website for Troubleshooting & Frequently Asked Questions SPORTSMAN: www.sportsmanseriesbrand.com/generators

1,500 Surge / 900 Running Watts

GENMAX1500

CONTROL PANEL FEATURES



DO NOT CONNECT electrical devices until AFTER the generator is started.



IF THERE IS ANY QUESTION ABOUT A **CONDITION BEING SAFE OR UNSAFE.** DO NOT OPERATE THIS PRODUCT!

Always follow Warning labels placed on the generator, and read and follow all Warning labels included inside the Product Manual.

WARNING: NEVER use a generator inside a home or a garage, EVEN IF the doors and windows are open.

ONLY USE OUTSIDE and far away from windows, doors and vents leading into an enclosed area.

Using a generator indoors can kill you in minutes. The generator produces an exhaust that contains carbon monoxide. This is a poison you cannot see or smell.

Do not attach a chain or rope to secure the generator to a post as this can be difficult to remove in the event of an emergency

NOTES

Outlets available on this generator, from left to right:

- 2 x 120 Volt A/C Outlet
- 1 x 12 Volt D/C Outlet

TOLL-FREE NATIONWIDE HELP LINE! 866-460-9436

Need Help? Call Us First! Monday-Friday 8:00-4:00 Central Time Visit our website for Troubleshooting & Frequently Asked Questions



www.sportsmanseriesbrand.com/generators