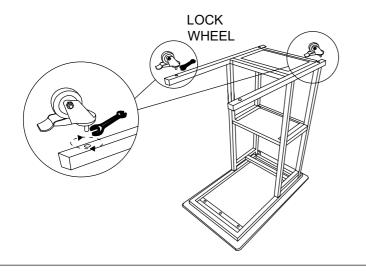
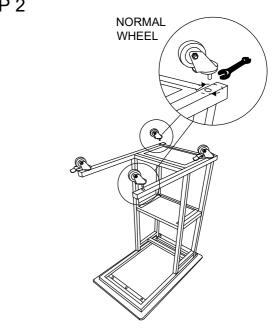
ASSEMBLY INSTRUCTIONS EVFNR1152 - C-TABLE

PARTS					
NO.	HARDWARE LIST	QTY.		PARTS LIST	QTY.
1		1 PC	TABLE		1 PC
			LOCK WHEEL		2 PCS
			NORMAL WHEEL		2 PCS

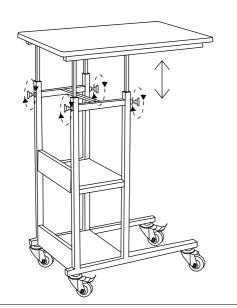




STEP 2



MECHANISM OF ADJUSTABLE TOP



FINAL PRODUCT

