

Protect Against:



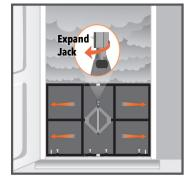


## FOR PORTABLE ENTRYWAY FLOOD PROTECTION

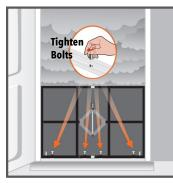
## Specs: \_

- Entryway flood protection for up to 26in high
- Maintains entryway access while in use
- Expandable steel jack & frame adjusts to fit openings from 25in-50in
- Outer neoprene sleeve creates a water tight seal
- Installs in minutes with no alterations or equipment needed
- Use indoors for overflows, construction & sprinkler mishaps
- Use outdoors for storm prep & protection
- Patented & Kitemark
  Tested & Certified
- Use Flood Gate Cart for storage & quick deployment






Jack expands and seals sides



Bolt seals bottom



Creates 26in height of Flood Protection











