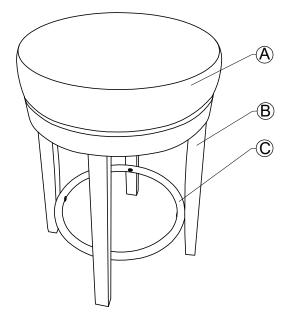


## CAROLINA CHAIR & TABLE COMPANY

Thank you for purchasing a Carolina Chair & Table Company product. This product has been designed for easy assembly and is constructed for durability. Please take this time to read and follow the assembly instruction carefully. If a part or hardware is missing or you have any difficulties in assembling this product, please contact us Toll-Free at 18002283876.

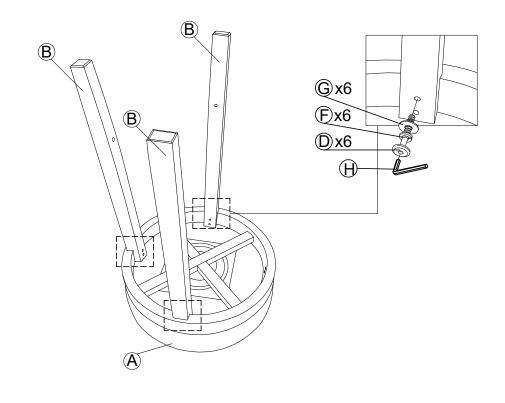
## ASSEMBLY INSTRUCTION ITEM#1724 /1730



	PARTS CHECK LIST	
CODE	COMPONENTS	Q'TY
A	SEAT	x01
$^{\circ}$	LEGS	x04
C	FOOT RING	x01

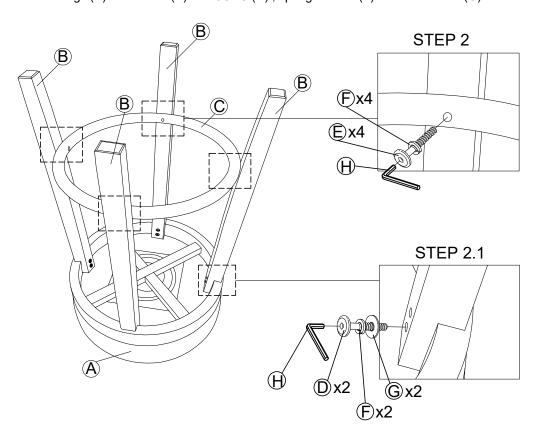
FITTINGS CHECK LIST			
CODE DESC	Q'TY		
	JCBC M6 x 35mm	x08	
	JCBC M6 x 40mm	x04	
F @	SPRING WASHER M6	x12	
G	FLAT WASHER M6	x08	
$\mathbb{H}$	ALLEN KEY M4	x01	

Assemble legs (B) to the seat (A) with JCBC (D), spring washer (F) and flat washer (G).
Do not tighten all the way until step 2 is completed.



STEP 2 - Tighten the foot ring (C) to leg (B) with JCBC (E) and spring washer (F).

STEP 2.1 - Assemble legs (B) to the seat (A) with JCBC (D), spring washer (F) and flat washer (G).



3. Please make sure all screws are tightened 100%.

