POWERMATIC®

MOBILE BASE INSTRUCTIONS

UNPACKING

Open shipping container and check that all parts are intact. Report any damage immediately to your distributor.

The small mobile base requires no assembly. The extended mobile base requires minor assembly.

ASSEMBLY of EXTENDED MOBILE BASE

The extended mobile base is shipped with one piece flipped on top of the other. To separate them, place your foot on the lower bar and lift up on the two sides. See Figure 1.

Attach the two pieces with four screws, eight flat washers, and four hex nuts (provided), as shown in Figure 2. A 9/16" wrench is required.

NOTE: If you purchased the 2042342 base, which fits the 66 saw with open bottom and extension table, the Flat Bottom Plate must be placed into the base before placing the saw.

OPERATION



CAUTION: Lock all casters before operating machine.

To lock swivel caster, press locking lever down with foot (Figure 3).

To lock rigid caster, turn caster locking knob clockwise (Figure 4).




Figure 3



Figure 1

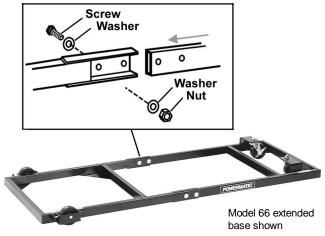


Figure 2




Figure 4

POWERMATIC MOBILE BASES

Mobile Base for Model DDS-225 Dual Drum Sander
Mobile Base for Model 66, 10" Table Saw with 50" rails and extended/closed stand
Mobile Base for Model 66, 10" (fits saw stand only)
Mobile Base for Model 27 Shaper
Mobile Base for Model 27 Super Shaper
Mobile Base for Model 60, 8" Jointer
Mobile Base for Model 64A, 10" Table Saw
Mobile Base for Model 66, 10" Table Saw open stand
Mobile Base for Model 64A, extended saw
Mobile Base for Model 64A, with Rout-R-Lift table
Mobile Base for Model 66 with 30" rails and Rout-R-Lift table
Mobile Base for Model 54A Jointer
Mobile Base for Model 60B Jointer
Mobile Base for Model PWBS-14 Band Saw

Part Re-orders

3596128 Flat Bottom Plate (for mobile base # 2042342)

for assembling extended base:

6516001 Hex Nut, 3/8-16

6716035 Hex Head Screw, 3/8-16 x 1-3/4

6861301 Flat Washer, 3/8

for rigid caster:

6108003 Rigid Caster

6430048 Caster Locking Knob 6716040 Hex Head Screw

for swivel caster:

6108002 Swivel Caster with Lock

6518001 Hex Nut 6861500 Lock Washer

To order parts or reach our service department, please call our toll free number between 7:30 A.M. and 6:00 P.M. (CST), Monday through Friday. Having the Model Number and Serial Number of your product available when you call will allow us to serve you quickly and accurately. Locating the stock number of the part(s) required from your parts manual will also expedite your order.



WMH Tool Group 2420 Vantage Drive Elgin, IL 60123

Phone: 800-274-6848 Website: www.wmhtoolgroup.com