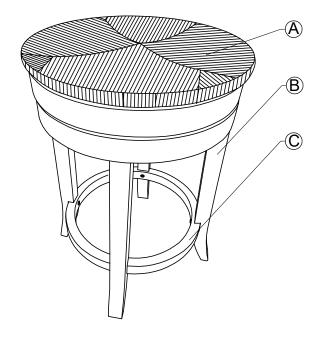


CAROLINA CHAIR & TABLE COMPANY

Thank you for purchasing a Carolina Chair & Table Company product. This product has been designed for easy assembly and is constructed for durability. Please take this time to read and follow the assembly instruction carefully. If a part or hardware is missing or you have any difficulties in assembling this product, please contact us Toll-Free at 18002283876.

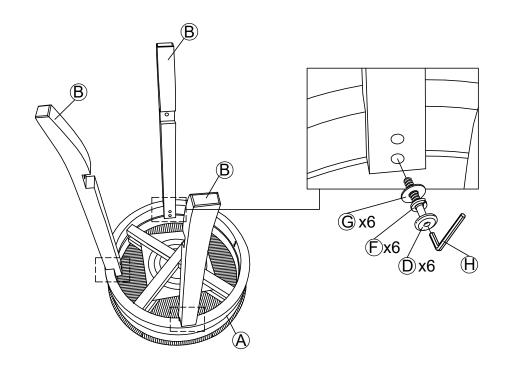
ASSEMBLY INSTRUCTION ITEM#1924 /1930



PARTS CHECK LIST				
CODE	COMPONENTS	Q'TY		
A	SEAT	x01		
$^{\circ}$	LEGS	x04		
©	FOOT RING	x01		

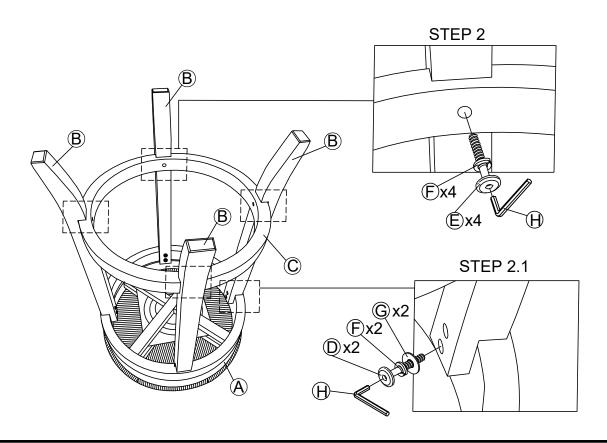
FITTINGS CHECK LIST				
CODE DESCRIPTION			Q'TY	
(D)		JCBC M6 x 35mm	x08	
E		JCBC M6 x 40mm	x04	
(F)		SPRING WASHER M6	x12	
G		FLAT WASHER M6	x08	
\oplus		ALLEN KEY M4	x01	

Assemble legs (B) to the seat (A) with JCBC (D), spring washer (F) and flat washer (G). Do not tighten all the way until step 2 is completed.



STEP 2 - Tighten the foot ring (C) to leg (B) with JCBC (E) and spring washer (F).

STEP 2.1 - Assemble legs (B) to the seat (A) with JCBC (D), spring washer (F) and flat washer (G).



3. Please make sure all screws are tightened 100%.

