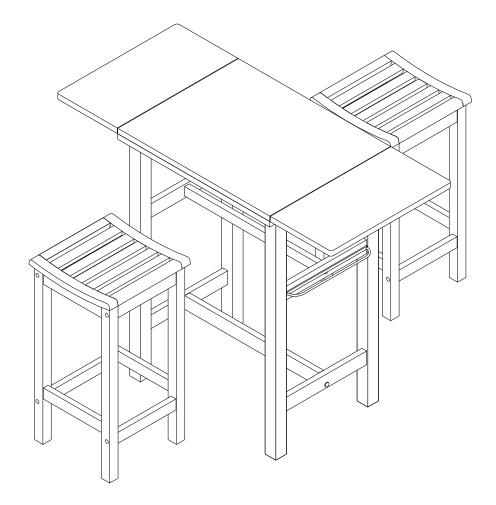
CARE INSTRUCTIONS

Thank you for choosing northbeam[™] KITCHEN ISLAND TABLE & TWO STOOL SET. With a little care and maintainance, the northbeam[™] KITCHEN ISLAND TABLE & TWO STOOL SET will provide you with comfort and enjoyment for many years to come!

- To clean panels, use clean water on a damp cloth.
- When assembling northbeam[™] KITCHEN ISLAND TABLE & TWO STOOL SET, please handle all the panels and/or hardware with care to avoid any possibilities of damages and/or injuries.



north**beam**"

1

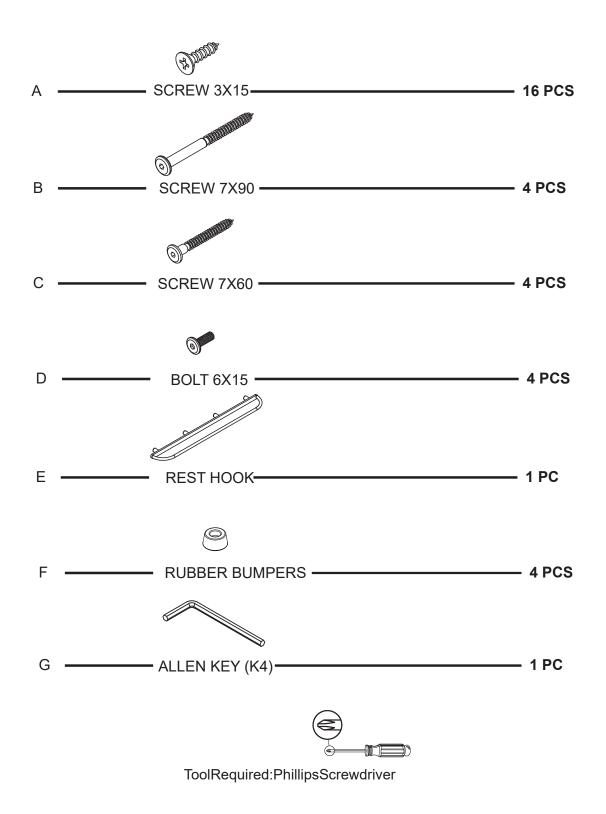
LEG GROUP MIDDLE TOP PANEL X 2PCS X 1PC 2 **TOP PANEL** X 2PCS **BIG CROSS BAR** X 1PC 4

5 SMALL CROSS BAR X 1PC

3

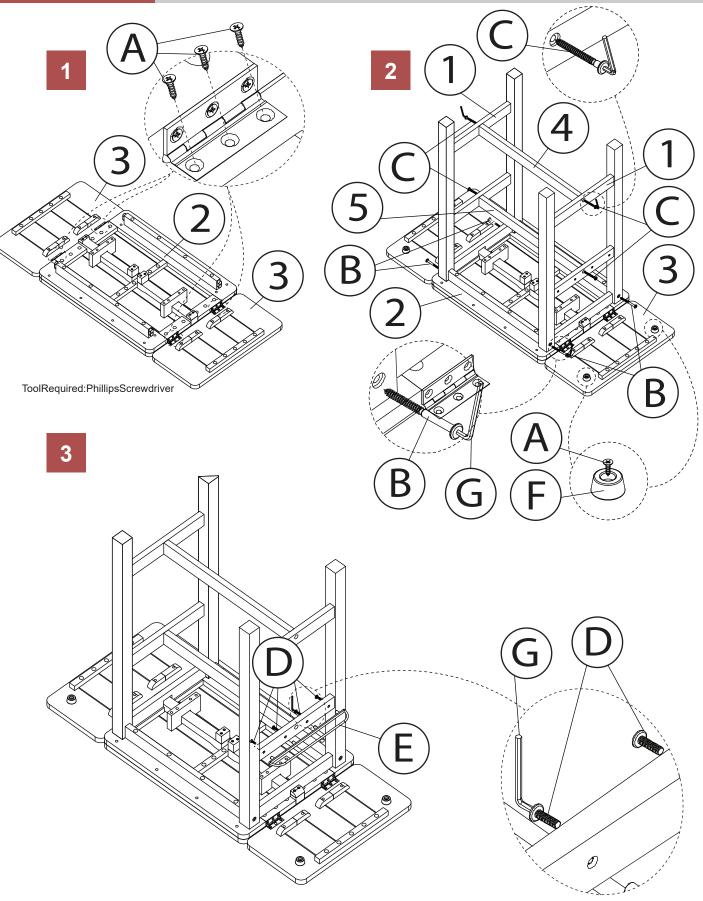
north**beam**

BS0330213300 - KITCHEN ISLAND TABLE & TWO STOOL SET



north**beam**"

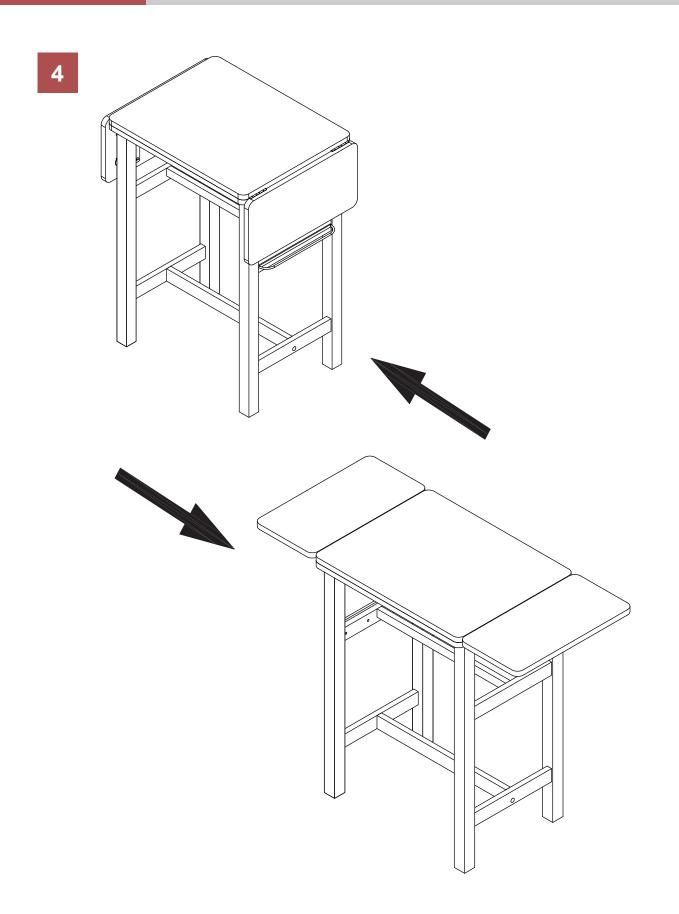
TBS0330213300 - KITCHEN ISLAND TABLE & TWO STOOL SET



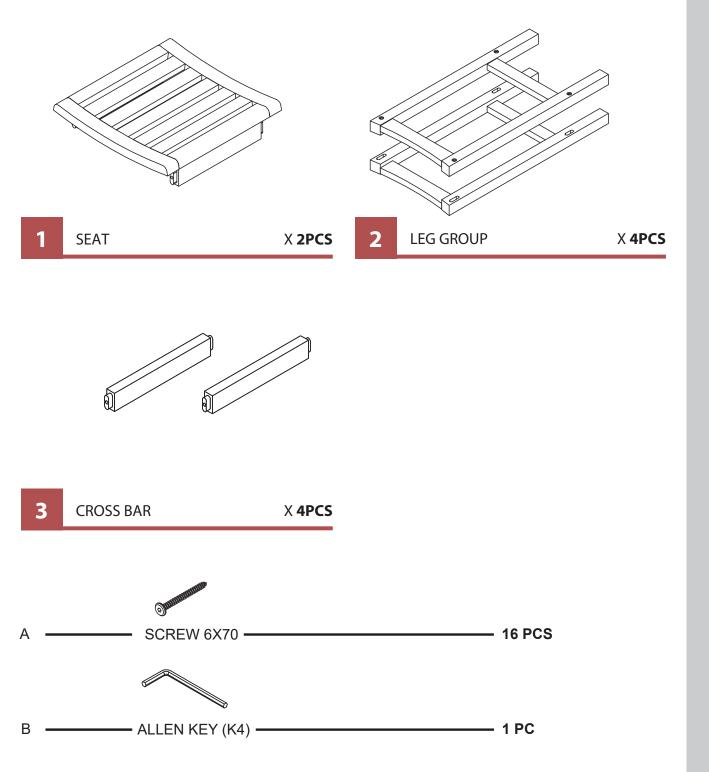
3

north**beam**

TBS0330213300 - KITCHEN ISLAND TABLE & TWO STOOL SET



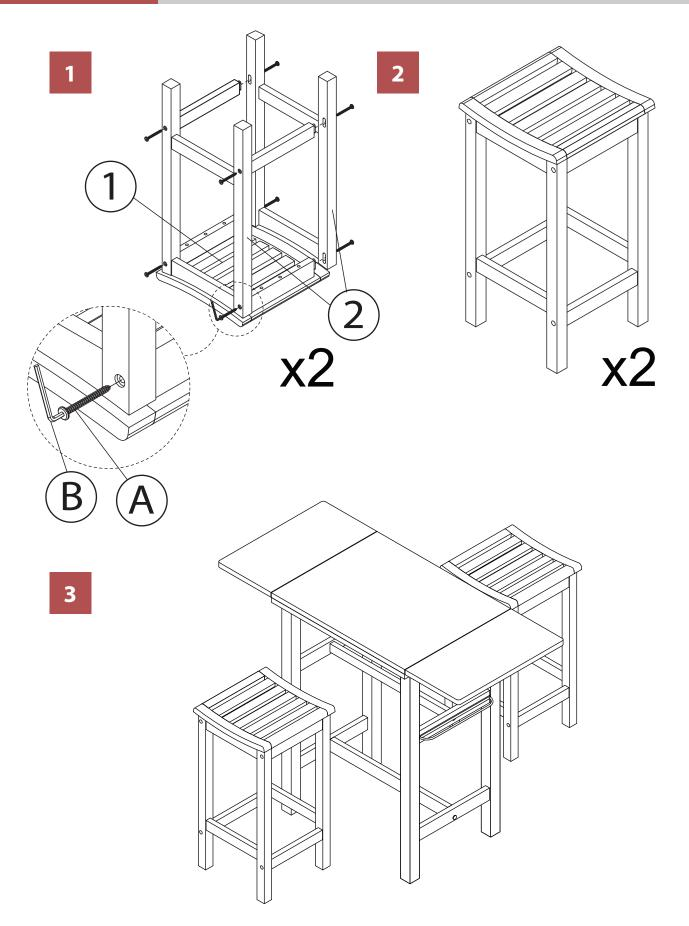
north**beam**[™]



NOTE: Please read all instructions carefully before starting assembly. Also, we recommend that the unit is fully assembled on a level surface. Two people are recommended to assemble this product. DO NOT over torque screws and bolts. 5

north**beam**

TBS0330213300 - KITCHEN ISLAND TABLE & TWO STOOL SET



6 ASSEMBLY

north **beam**

Please check contents before assembly. If any items are missing or damaged, do not take the unit back to the store. Call (775) 629-5029 or email: service@merryproducts.com for customer service and we will save you time by correcting any problems directly for you.