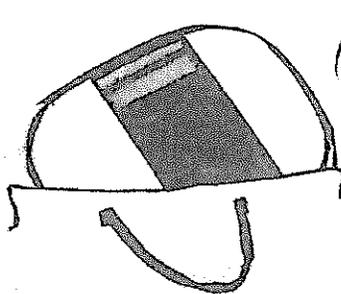
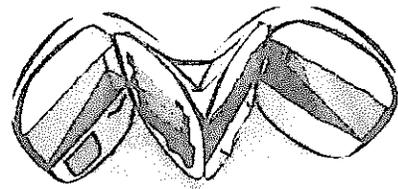


# POP UP PLAYPEN

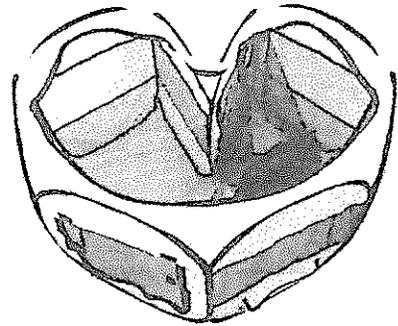
## How to Open the Playpen



Step 1. Take out the playpen from the carrying bag.




Step 2. Push sides outward until they snap in place.



Step 3. Playpen shown partially opened.

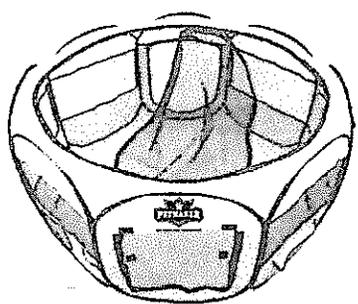


*We Make Your Pet Happy!*

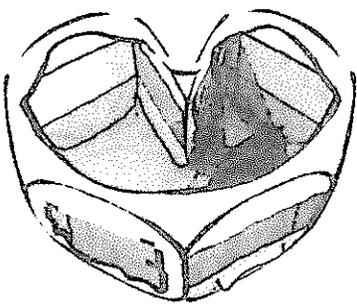


Step 4. Playpen shown open with all sides in place.

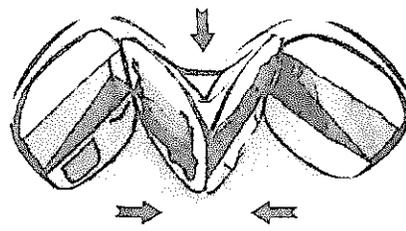
## How to fold the playpen for storage or traveling




Step 1. unzip the mesh cover.



Step 2. Fold one side inward.




Step 3. Make the shape of a "M" and push two sides into center.



Step 4. The playpen shown closed and flat.

## In the Box



Playpen x1



Metal Stake x4



carrying Bag x1



User Guide x1