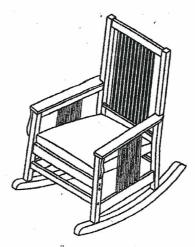
Assembly Instructions

# MODEL NO.: 4727 MISSION ROCKER



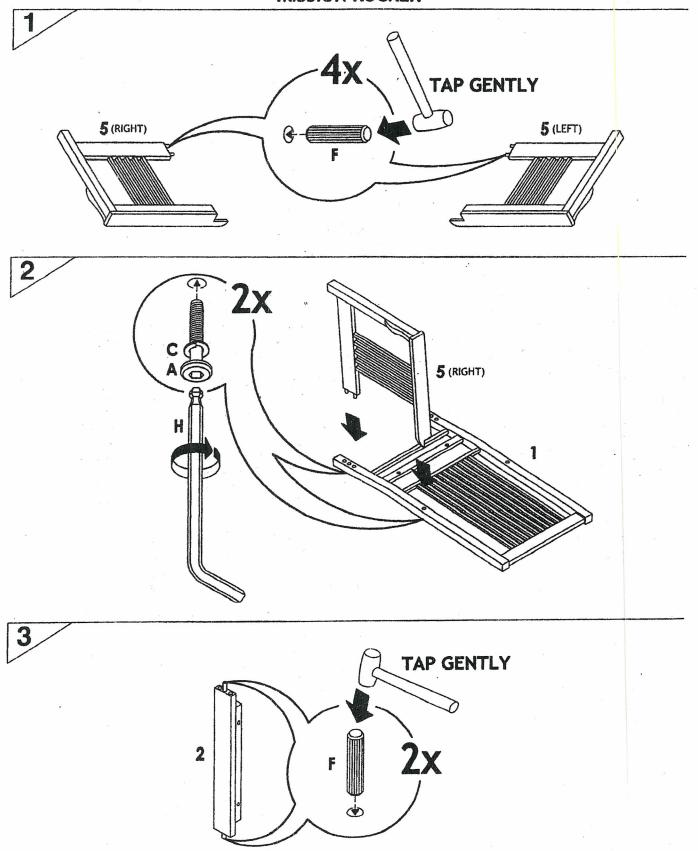


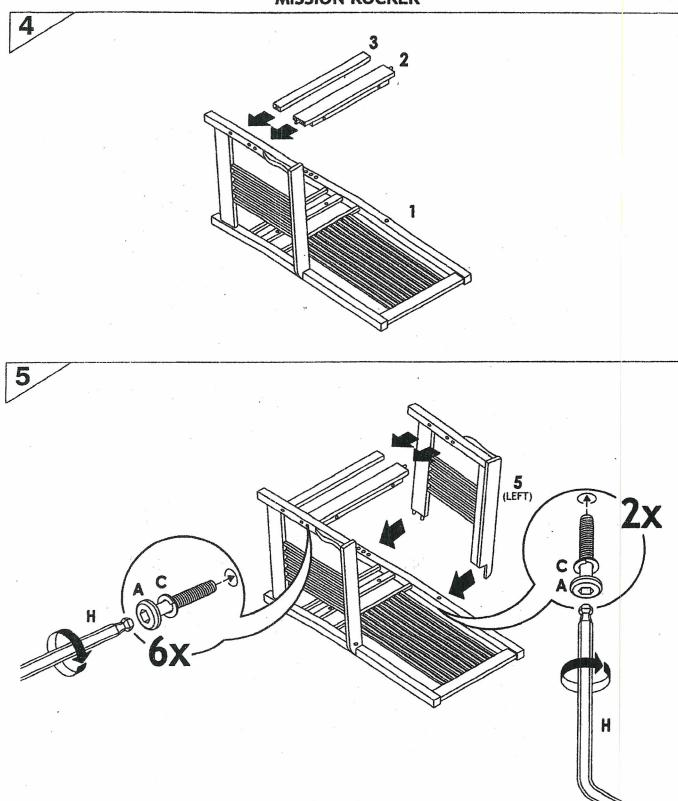
•Thank you for purchasing a Carolina Chair & Table Company product. This product has been designed for easy assembly and is constructed for durability. Please take the time to read and follow the assembly instructions carefully. If a part or hardware is missing or you have any difficulties in assembling this product, Please contact us Toll Free at 1-800-228-3876.

### HARDWARE LIST: PARTS LIST: A LONG JCBC SCREW-M6x60mm 14 PCS. **CHAIR BACK PANEL** 1 PC. FRONT RAIL FRONT STRETCHER PC. B SHORT JCBC SCREW-M6x40mm 2 PCS. 16 PCS. C SPRING WASHER-M6 **CUSHION SEAT** 1 PC. 2 PCS. FLAT WASHER-M6 2 PCS. ARM REST FRAME ASSEMBLY (R & L) 2 PCS. PAN HEAD WOOD SCREW-M4x32mm 2 PCS. WOOD SKID (R & L) 6 PCS. F WOOD DOWEL-DIA.10x30mm 10 PCS. G WOOD BUTTON-14.5mm DIA. H LONG ALLEN KEY 1 PC. TOOLS REQUIRED (NOT INCLUDED): (RIGHT) Rubber Mallet Phillips Head Screw Driver

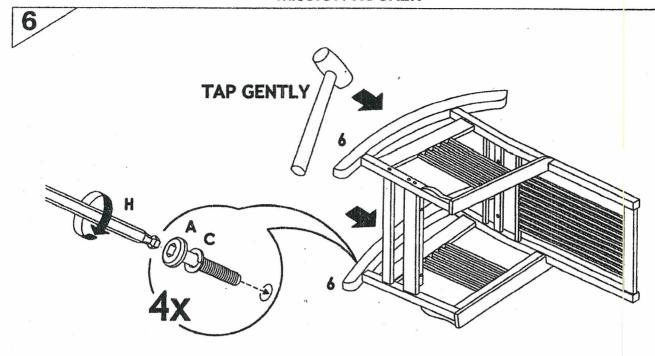
**IMPORTANT NOTE:** 

- Place all wooden parts on a clean and smooth surface such as a rug or carpet to avoid the parts from being scratched. Check to
  be sure that you have all parts and hardware, Remove all wrapping materials, including staples & packing straps before you start
  to assemble. Do not tighten all screws/bolts until all completely assembled.
- Keep all hardware parts out of reach of children.
- DO NOT TIGHTEN BOLTS/SCREWS UNTIL ALL COMPLETELY ASSEMBLED.

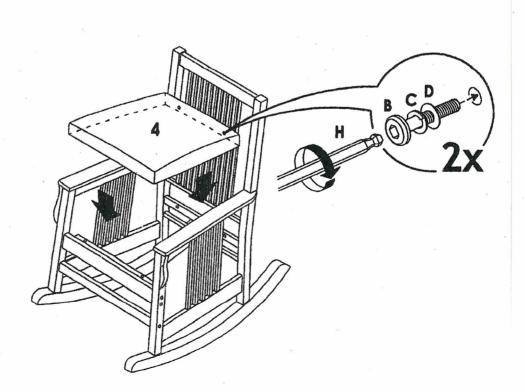





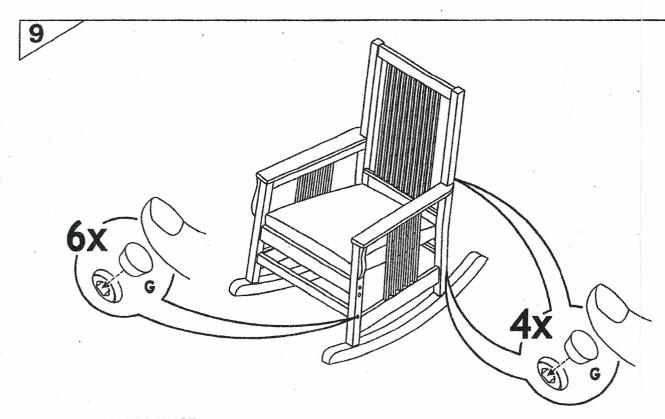
Page 3 of 5.



THE FABRIC COVER ON THE BACK OF THE SEAT IS HELD IN PLACE WITH VELCRO. YOU WILL NEED TO PULL THE FABRIC COVER DOWN IN ORDER TO EXPOSE THE SCREW HOLES.







CARE AND MAINTENANCE

• The touch of a soft cloth is all the maintenance your wood pieces will ever need. Never use harsh chemicals or abrasive cleaners, as they could mark or destroy finish.

 Bolts, screws, and nuts may loosen during everyday use. They should be periodically inspected and re-tightened. Always visually check that all hardware on the list is attached and kept tightened. MADE IN MALAYSIA Page 5 of 5.