

OWNER'S MANUAL

sundolphin

sundo

erobe s

ball 6

dolphin

Sun Dolphin Kayaks All Models



1790 Sun Dolphin DriveMuskegon, Michigan 49444phone231-733-2725fax231-739-4502emailklsales@kloutdoor.comwebsitewww.sundolphin.com

Rev.1 10/2016

Dear Customer,

Congratulations on the recent purchase of your new Sun Dolphin kayak manufactured by KL Outdoor! You have purchased a kayak from one of the nation's leading manufacturers of small boats. Your kayak represents years of commitment to product design, excellence in engineering and quality in manufacturing. With proper care and maintenance, your kayak should last for many years to come. If you have any questions, please call our helpful and knowledgeable Customer Support Department at 800-733-2727.

IMPORTANT INFORMATION TO CONSERVE

Keep your Owner's Manual for future reference. In order to provide you with efficient and accurate service, please have the following information available:

Model and Serial Number _____

Date and Place of Purchase _____

To order parts and accessories visit our website at www.sundolphin.com or contact us at 800-733-2727.

HOW TO LOCATE YOUR SERIAL NUMBER

The serial number is located on the rear right-hand side of the hull. The number starts with JOK and is 12 digits long.



Photo #1 Serial Number Location

SECURITY MEASURES

Read the following information before using your kayak. Failure to follow the warning precautions below may lead to serious injury including the possibility of death.

- $\ensuremath{\mathbbm \Delta}$ Never exceed the maximum weight capacity.
- △ Never exceed your ability: Access your physical capability as to how long you can paddle and swim.
- ▲ Always familiarize yourself with the body of water where you will be boating: Learn what hours boating are permitted, whether there are any known hazardous conditions, and where you can get help quickly in case of an emergency or accident.
- ▲ Always abide by Coast Guard regulations and State and Local laws, regulations ordinances and rules concerning boating and boating safety: Check with Coast Guard and local authorities concerning proper handling and the proper equipment to be carried on board, such as lights and sound-producing devices.
- ▲ Never use or consume alcohol, drugs or any other substance that may affect your coordination, judgment or ability to safely operate the boat.
- ▲ Sound Device: The Coast Guard requires boaters to have a means of signaling other boats of their presences. You should always keep a device such as a whistle in the boat at all times. If possible, attach the sound device to your Personal Flotation Device.
- ▲ Never stand up in the boat: Standing in the boat may cause it to capsize. If the boat should capsize, please note that, in most cases it is far more dangerous to attempt to swim to shore than to stay with the boat.
- △ Slippery when wet: The hull material may be slippery when wet. Always wear slip-resistant shoes.
- ▲ Hypothermia: Boating accidents in cold water are very dangerous. Hypothermia (the loss of body heat due to immersion in cold waters) can be deadly. Survival time can be as short as 15 minutes in 35 degree F (2 degree C) water. Dress appropriately for weather conditions, wearing a wet or dry suit if necessary.
- ${\ensuremath{\mathbb A}}$ Never allow minors to use this boat without adult supervision.
- ▲ Always tell someone your boating plans. Inform others of your boating plans, including where you are going, how long you will be gone and when you expect to return.
- ▲ Never use this boat in severe weather conditions: Although stable, large waves could cause the boat to overturn.
- ▲ Do not paddle in flood conditions. Never use this boat in rapids or fast moving currents: This boat is designed for leisure. The boat could be damaged and (or) the occupants could be severely injured should they attempt to utilize it in any other way.
- ▲ Never use this boat after sunset: This boat is not equipped with horns or lighting equipment required to ensure the safety of its occupants.
- $\ensuremath{\vartriangle}$ Always wear a helmet where appropriate.
- ▲ Always wear a Coast Guard approved Personal Flotation Device (PFD) when using this boat: Before going boating, read the PFD manufacturer's information pamphlet regarding the PFD and thoroughly familiarize yourself with how the PFD is to be worn.



Photo #2 Drain Plug Location

MATERIAL

Your kayak is manufactured from High Density Polyethylene (HDPE). It is a very durable material. Our specially formulated HDPE has an ultra-violet inhibitor blended throughout the material to reduce color fade and maintain its strength. Polyethylene is a somewhat flexible material with some memory. This means it has a tendency to return to its original molded shape if distorted.

BOAT SET-UP

Note: Models vary and may not come equipped with the features listed below.

Adjustable Foot Braces

Raise the foot brace handles and adjust foot braces to desired position. Lower handles to lock in position.

Adjustable Seat Back

Unhook strap fasteners from eyelets. Adjust straps to desired position. Lock fasteners back into eyelets.

Paddle Holder

Paddle can be secured in bungee paddle straps on side of hull.

Drain Plug

Make sure drain plug is secure.

Manufacturers Statement of Origin (MSO)

You should receive a MSO with your new boat. Some states may require a MSO for proper registration of your boat. Please check with your local licensing bureau.

APPLYING REGISTRATION DECALS

Before applying boat registration decals (if required), clean the area with alcohol or any solvent that does not leave a residue. Make sure the solvent is put aside and the decal area is dry. Using a propane torch, lightly pass the flame back and forth over the area where the decals will be applied. **Don't try to heat the surface.** This procedure will enhance the adhesion of the decals.

BEFORE LEAVING THE SHORE

- ▲ Make sure your drain plug is secure.
- ▲ Passengers should always wear a Personal Flotation Device.
- △ Check for wind conditions, currents or wave conditions that would make it difficult to paddle back.
- ▲ Always let someone know of your boating plans, your boating location, and when you expect to return.

CARE AND MAINTENANCE

Your kayak is designed to require minimal maintenance, and a little timely care will ensure a lifetime of enjoyment. Whenever you wash your boat, use mild soap and water. Rinse your boat and hardware thoroughly after paddling in salt, brackish or polluted water. A quick rinse of the moving parts of the foot braces keeps them clean and operating smoothly.

Occasional operational checkups will keep your boat in tip top condition. Check hatch covers, cables, buckles, straps and other moving parts for wear, and replace them when necessary. Give your hull and deck a thorough review annually. Light nicks, scratches and scrapes are part of the paddling experiences, but deep scratches should be repaired.

Polyethylene is a somewhat flexible material with some memory. This means it has a tendency to return to its original molded shape if distorted. If this occurs, follow these steps:

- 1. Relieve the pressure that caused the dent or distortion by supporting the boat differently or removing the gear.
- 2. Place the boat in the warm sun. Usually the south side of the building is the warmest spot. As the boat warms up, usually (but not always) the boat will return to its original molded shape. This may take a few hours or a couple of weeks depending upon outside temperatures and the degree of distortion.

STORAGE

- Store your kayak on its side. Do not store your boat on its hull.
- To protect your kayak, provide shelter from sun using a tarp suspended above the boat. To prevent excessive heat build-up, do not cover boat with tarp laying directly on its surface. Leave adequate air space to allow for air circulation.
- If possible, it is best to store your kayak inside for the winter.
- Don't allow water to accumulate between the deck and hull and freeze.
- Don't place the boat on 4x4's or sawhorses. Dents will form in the hull.

FREQUENTLY ASKED QUESTIONS

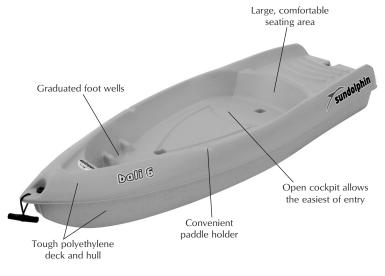
- Where is the serial number located? The serial number is located on the rear right-hand side of the hull. The number starts with JOK and is 12 digits long.
- What can I do if dents form in the hull from improper storage? Expose the dents to the warm sunlight, preferably on the south side of a building. As the plastic warms, it will usually (but not always) return to its molded shape. This process may take one day to two weeks.

OPTIONAL ACCESSORIES

· Order online at www.sundolphin.com

Bali 6 Sit-On

Please Choose Your Model



ALSO FEATURES:

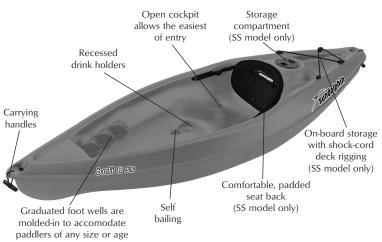
- Lightweight, easy to carry
- Tracks and paddles with ease while offering maximum stability

Specifications			
Length	6′	183cm	
Width	24″	61cm	
Depth	8″	20cm	
Weight	28 lbs.	13kg	
Capacity	140 lbs.	64kg	

Bali 8 Sit-On (SS Model Shown)

ALSO FEATURES:

- Lightweight, easy to carry
- Tracks and paddles with ease while offering maximum stability
- Tough polyethylene
 deck and hull



Specifications

244cm

71cm

38cm

14kg

8'

28"

15″

Capacity 197 lbs. 89kg

30 lbs.

Length

Width

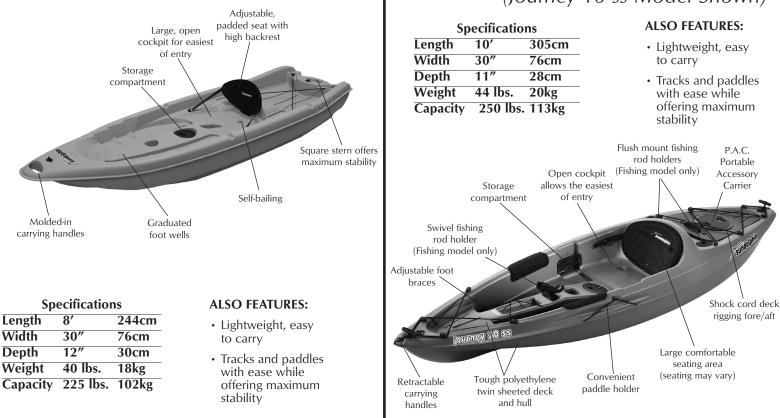
Depth

Weight

Camino 8 Sit-On (SS Model Shown)

Please Choose Your Model





Bali 12 & Journey 12 F Sit-On (Journey 12 ss Model Shown)

Open cockpit allows the easiest Large, comfortable of entry seating area (seating Swivel fishing may vary) rod holder (Fishing model only) Adjustable foot braces Shock cord deck rigging P.A.C. Portable fore/aft Accessorv uniey 12 Carrier Flush mount fishing rod holders Tough polyethylene Storage (Fishing model only) twin sheeted deck Retractable carrying compartment and hull handles

Specifications				
Length	12′	366cm		
Width	29½″	75cm		
Depth	131⁄2″	34cm		
Weight	48 lbs.	22kg		
Capacity	395 lbs.	179kg		

ALSO FEATURES:

Please Choose Your Model

ALSO FEATURES:

person kayak


Self-bailing

• One, two or three

- Lightweight, easy to carry
- Tracks and paddles with ease while offering maximum stability

Bali 13.5 Tandem (ss Model Shown)

Specifications		
Length	13½′	412cm
Width	34″	86cm
Depth	17″	43cm
Weight	70 lbs.	32kg
Capacity	500 lbs.	227kg



Please Choose Your Model Aruba 10 & Excursion 10 Aruba 8 Sit-In (SS Model Shown) Sit-In On board storage with shock cord (Excursion 10 Model Shown) deck rigging Padded seat back (ss model only) (ss model only) Large open cockpit **Specifications** ALSO FFATURES: Length 10' 305cm Adjustable foot Convenient Width 30" 76cm braces paddle holder Depth 13" 33cm Hull design Weight 40 lbs. 18kg is optimum Storage Capacity 250 lbs. 113kg combination Carrving compartment handles of tracking (ss model only) and turning aruba 8 ss Spray deflector/ Flush mount collar fishing rod holders (Fishing model only) Adjustable, padded seat Tough Polvethylene Storage (Seating may vary) hatch deck and hull Swivel fishing rod holder (Fishing model only) **ALSO FEATURES: Specifications** · Lightweight, easy Length 8' 244cm Water bottle to carry holder Width 28" 71cm Shock cord Tracks and paddles 16″ Depth 41cm excursion 10 deck rigging with ease while 27 lbs. 12kg Weight offering maximum Capacity 260 lbs. 118kg Large open stability cockpit Thigh pads

Carrying handles

fore and aft

UV-stabilized

High Density

Polyethylene

Aruba 10 ss &Please Choose Your ModelExcursion 10 ss Sit-In((Excursion 10 SS Model Shown)(



Specifications				
Length	10′	305cm		
Width	30″	76cm		
Depth	13″	33cm		
Weight	44 lbs.	20kg		
Capacity	280 lbs.	127kg		

ALSO FEATURES:

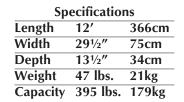
- Lightweight, easy to carry
- Tracks and paddles with ease while offering maximum stability
- Adjustable foot braces

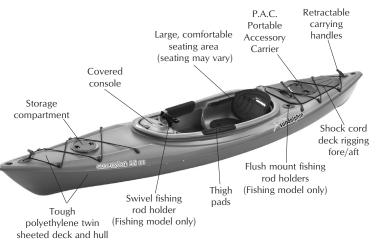
Excursion 12 Sit-In

(Excursion 12 Model Shown)

ALSO FEATURES:

- Lightweight, easy to carry
- Tracks and paddles with ease while offering maximum stability
- Adjustable foot braces





LIMITED LIFETIME WARRANTY

GENERAL INFORMATION

Your KL Outdoor product represents years of commitment to product design, excellence in engineering and quality in manufacturing. With proper care and maintenance, your KL Outdoor product should last for many years to come. If you have any questions or need technical support, please go to the "Contact Us" section of our website at www.kloutdoor.com or contact our Customer Service Department at 800-733-2727.

Do not return your KL Outdoor Product to the retailer. If you have any questions regarding a product, please first contact us. In order to provide you with efficient and accurate service, please have the following information available: model and serial number, date and proof of purchase.

PLEASE, ALWAYS REMEMBER TO WEAR A PROPER PERSONAL FLOATATION DEVICE WHEN USING OUR BOAT PRODUCTS. ALWAYS CHECK WEATHER CONDITONS, OBSERVE ALL COAST GUARD SMALL CRAFT WARNINGS, AND PROPERLY SUPERVISE CHILDREN USING BOAT PRODUCTS.

HOW TO REGISTER YOUR BOAT

This Limited Lifetime Warranty is not valid unless registration is submitted within 30 days of retail purchase. Please register your Product via our website at www.kloutdoor.com.

TERMS OF LIMITED LIFETIME WARRANTY

KL Outdoor's Limited Warranty is subject to the Exclusions and Limitations set forth below and is valid only if the product i) is properly cared for and maintained, in accordance with the applicable user manual, and ii) is used for the intended purpose for which it was designed.

KL Outdoor warrants to the original owner of any KL Outdoor product purchased from an authorized dealer or retail outlet, for the period set forth below with respect to the applicable product ("Product Warranty Term"), against any defects in workmanship. Products with valid claims for such defects will be repaired or replaced, without charge, at the purchasers' local authorized dealer or at KL Outdoor. This warranty is non-transferable.

PRODUCT WARRANTY TERM*

Boat Deck and Hull: Limited Lifetime to the original owner only; Boat components: one (1) year; Terrain Sleds: two (2) years; Terrain Hunting Blinds: one (1) year

*Subject to Exclusion and Limitations below. Product Warranty Term is measured from date of purchase.

EXCLUSIONS AND LIMITATIONS

This warranty does not cover:

- 1. Damage caused by accidents, vandalism, abuse, misuse, neglect or carelessness.
- 2. Any defect cause by alteration or modification.
- 3. Any product used for rental or commercial purposes.
- 4. Damage caused by Mother Nature, environmental conditions or other causes beyond the control of KL Outdoor, including without limit sun-exposure fade.
- 5. Deterioration from normal wear or exposure.
- Any defect which would not have occurred if instructions in the owner's manual had been properly followed.
- 7. Abrasion damages to the deck or hull of any boat product or other products.
- 8. Damages incurred in possession of a freight company or any other third party.
- 9. Loss of electronic devices. We do not have any water proof compartments in our boats and caution should be taken when bringing any electronic devices in any boat product.

THIS LIMITED WARRANTY IS EXCLUSIVE AND IS IN LIEU OF ANY AND ALL OTHER WARRANTIES, INCLUDING WITHOUT LIMIT ANY WARRANTY OF MERCHANTABILITY, FITNESS FOR A PARTICULAR PURPOSE, OR OTHER WARRANTY OF QUALITY, WHETHER OR NOT EXPRESS OR IMPLIED.

CLAIMS PROCEDURE

The return of any KL Outdoor product subject to a valid Limited Warranty claim will not be accepted without a return authorization number. The retailer can obtain this number by contacting our Customer Service Department.

Any claim under this Limited Warranty must be communicated via our website at www.kloutdoor.com or by contacting Customer Service. Please have the following information available: model, serial number, proof of purchase and photos of the defect. KL Outdoor will evaluate the information and determine if it is a valid defect in workmanship prior to issuing a return authorization number.

KL Outdoor reserves the right to discontinue and make changes in any of its products. In the event that products covered by this Limited Warranty are not available, KL Outdoor shall have the right to substitute products at KL Outdoor's sole discretion of comparable grade, quality or price.

Waiver of one or more claims procedures shall not act to void or waive any other term of this Limited Warranty or any future occurrence of the provision waived.

Freight to and from your local dealer, retailer or KL Outdoor is at the owner's expense. KL Outdoor is not responsible for any damages incurred in transport, for storing or for inconvenience or loss of time or money while repairs or replacements are being made.

LIMITATION OF LIABILITY

ALL INCIDENTAL, SPECIAL, AND/OR CONSEQUENTIAL DAMAGES are excluded from this Limited Warranty. Implied warranties, to the extent prohibited from exclusion hereunder by a specific State law, are limited to the Product Warranty Term of this Limited Warranty in such State jurisdictions. To the extent a specific State does not allow 1) limitations on how long an implied warranty lasts, or ii) the exclusion or limitation of incidental or consequential damages, then the above limitations or exclusions may not capply to you provided you are otherwise subject to such State jurisdiction. This Limited Warranty gives you special legal rights and you may also have other legal rights which may vary from state to State to the extent not limited hereunder.

This Limited Warranty only covers products within the continental United States, Canada and Mexico. No warranty is offered on any KL Outdoor Product sold in any other country.